THE VALE OF GLAMORGAN COUNCIL

ENVIRONMENT AND REGENERATION SCRUTINY COMMITTEE: 11TH FEBRUARY, 2025

REFERENCE FROM CABINET: 16TH JANUARY, 2025

"C234 INITIAL BUDGET 2025/26 AND MEDIUM TERM FINANCIAL PLAN 2025/26 TO 2029/30 PROPOSALS FOR CONSULTATION (EL/PR) (SCRUTINY – ALL) –

The Leader presented the report to put forward the Council's budget proposals for consultation with residents, other stakeholders and the Council's Scrutiny Committees.

Local Authorities were required to set a balanced budget following a four week consultation period on the proposals which would also be considered by the Council's Scrutiny Committees with Corporate Performance and Resources Scrutiny Committee tasked with reporting back to Cabinet.

The Council continued to be the second lowest funded Council per head of population in Wales and spent significantly above its notional formula needs assessment for Education and Social Services. The Council had the third lowest spend per head of all of the Welsh Counties and spend for all services with the exception of Education was benchmarked at low or very low. Council Tax was also low with the 2024/25 Council Tax at 5.63% below the Welsh Average, however with the ongoing cost-of-living crisis it was not something the Authority sought to address in the current year.

The budget was being developed alongside the new 2025-30 Corporate Plan that was key to the allocation of resources.

Councils across both Wales and England were experiencing significant financial pressures across both Children's and Adults Social Care, School finances especially Additional Learning Needs (ALN), pay awards and Home to School Transport. The new Westminster Government recognised those pressures and there was a favourable UK Budget at the end of October 2024 followed by a favourable settlement of 3.3% in December 2024, albeit below the Welsh average.

The Vale of Glamorgan Council continued to lobby for increased funding for 2025/26 including as part of a visit from the Cabinet Secretary for Housing and Local Government and at the Senedd Finance Committee, with emphasis on a funding floor.

An increasing proportion of the Council's resources year on year were taken up by Schools and Social Care, 68% in 2023/24, 70% in 2024/25 and rising to 71% in the

initial proposals for 2025/26. The Leader referred to Table 3 within paragraph 1.38 of the report concerning net expenditure for 2024/25 which showed the percentage of different areas of spend within the Council, highlighting that Other Neighbourhood Services and Regeneration and Planning made up 2% and 1% of overall Council spending and were more likely to be what residents thought Council spending related to.

Council Tax was currently modelled at a 6.9% increase for 2025/26 and would be discussed at length through the Scrutiny process and would be revisited should additional funding become available to bring Council Tax down or invest in services. The Leader looked forward to discussing reshaping initiatives within different Service Areas within those Scrutiny conversations also as in contrast to previous years almost half of the gap was met from reshaping. Anyone could register to speak on the Council's draft budget proposals at Scrutiny as part of the four week period of consultation with residents and other groups.

The Leader referred to the publication of an Amended Appendix D to the report which set out the fees and charges, where the percentage increase for the fees and charges in the last column was previously represented as a decimal rather than a percentage and had been corrected. There was also a typographical error in paragraph 2.22 of the report that should state Band D rather than Band B properties, and Table 12 in paragraph 2.87 of the report contained an errant equal sign.

Councillor Wilson said the position faced by the Council was challenging and one faced by a number of Authorities in Wales. There were demographic issues to be considered, with an increase in Social Services spending for those living longer with more complex health needs. It was important to remember that many of the services provided were statutory services and came with risk if not funded. His own Portfolio of Neighbourhood and Building Services was already lean and faced challenges. The Authority remained committed to protecting vulnerable residents and he looked forward to hearing from the public during Scrutiny consideration of the proposals.

Councillor John said there was a realisation that people were struggling and hoped the percentage of Council Tax could be reduced subject to further support from Welsh Government.

Councillor Birch said while it was pleasing to see that the Vale of Glamorgan was able to spend above the average on education, there were more children presenting with more complex needs that required attention. She looked forward to the consultation with the public and Scrutiny Committees and hoped the report made it clear what the budget was being spent on and not just a focus on visible services.

The Leader said that Council did need to better communicate the full scale of both statutory and non-statutory services the Council delivered, including providing education for children, support for the elderly population or young, vulnerable people and homes for people who needed them.

This was a matter for Executive decision.

Cabinet, having considered the report, the typographical changes referred to and all the issues and implications contained therein,

RESOLVED -

- (1) THAT the Council's updated financial position as set out in the report be noted.
- (2) T H A T the revised funding and spend assumptions, along with the draft reshaping and saving proposals be approved and the report and appendices be referred to Scrutiny Committees for their consideration and debate, with all Committee views being referred for scrutiny at the Corporate Performance and Resources Scrutiny Committee and for a composite response to be developed and referred back to Cabinet on 27th February, 2025.
- (3) THAT the reshaping and savings proposals as described in the body of the report and appendix be approved and published for consultation as described in the body of the report.
- (4) THAT the fees and charges detailed in Appendix D to the report be approved for consultation, with delegated authority for the agreement of negotiable film charges to be signed off at Chief Officer level in Place Directorate.
- (5) T H A T the underlying level of financial pressures not included in the proposals, most notably fully funding pay, be noted.
- (6) T H A T delegated authority be granted to the Chief Executive in consultation with the Executive Leader and Cabinet Member for Performance and Resources to respond to the Welsh Government draft settlement within the consultation timescales.
- (7) THAT the use of the urgency procedure as set out at section 15.14 of the Council's constitution be agreed to refer the report as described in Resolution (2) for consideration as soon as possible and to ensure that the Council could respond to the Welsh Government draft settlement within time and in pursuance of Resolution (5).

Reasons for decisions

- (1) It was important for Cabinet to be regularly appraised of the Council's medium term financial position.
- (2) Scrutiny was an essential part of the budget setting process and it was important that the funding and savings assumptions were validated and the savings proposals were realistic and deliverable and would not have any unintended impacts.
- (3) To ensure the savings proposals were consulted upon widely.

- (4) To ensure the fees and charges were consulted upon widely ahead of inclusion in the draft budget on 27th February for approval, fees and charges being a Cabinet function.
- (5) To ensure Cabinet was aware that work was in place to manage and mitigate those pressures but do nevertheless represent significant financial risk.
- (6) To enable the Council to provide a robust response to the consultation of the Welsh Government draft settlement.
- (7) To ensure that the Initial Budget 2025/26 and Medium Term Financial Plan 2025/26 to 2029/30 Proposals for Consultation report could be presented to Cabinet on 27th February, 2025 for consideration and approval and to ensure that the Council could respond to the Welsh Government consultation on the draft settlement."

Attached as Appendix – Report to Cabinet: 16th January, 2025



Agenda Item: 3

Appendix: Report to Cabinet

Meeting of:	Cabinet
Date of Meeting:	Thursday, 16 January 2025
Relevant Scrutiny Committee:	All Scrutiny Committees
Report Title:	Initial Budget 2025/26 and Medium Term Financial Plan 2025/26 to 2029/30 Proposals for Consultation
Purpose of Report:	To put forward the Council's budget proposals for consultation with residents, other stakeholders and the Council's Scrutiny Committees
Report Owner:	Executive Leader and Cabinet Member for Performance and Resources
Responsible Officer:	Director of Corporate Resources
Elected Member and Officer Consultation:	Strategic Leadership Team
Policy Framework:	Approving the 2025/26 Budget is a Council function

Executive Summary:

- The report sets out the Council's proposals for consultation of its Initial Budget 2025/26 and Medium Term Financial Plan 2025/26 to 2029/30. There will be a four week consultation period on these proposals and they will also be considered by the Council's scrutiny committees with Corporate Performance and Resources Scrutiny Committee tasked with reporting back to Cabinet.
- The Council's approach to managing its finances and the setting of its budget is set out in the Financial Strategy agreed in July 2024 with the key consideration being the delivery of the Council's objectives set out in its Corporate Plan. The new 2025-30 Corporate Plan is being developed alongside the budget and is key to the allocation of resources.
- The Council, in common with Councils across both Wales and England is experiencing significant financial pressures across social care both Children's and Adults, School finances especially Additional Learning Needs (ALN) as well as pay awards and Home to School Transport. The new Westminster Government has recognised these pressures and there was a favourable UK Budget at the end of October 2024 followed by a similarly favourable Settlement of 3.3% on 10th December 2024. However, the additional resources whilst appreciated fall well short of what is needed to sustain essential local services. The Settlement skews resources in favour of Schools and Social Care and is also underpinned by a notional increase of 10.4% increase in Council Tax,

Agenda Item: 3



for the Vale of Glamorgan which amounts to an assumed increase in Council Tax revenues of £10.896M.

- Future prospects are also low with the poorly performing UK economy likely to be a drag on settlements at the same or lesser level in future years.
- The Council continues to be the second lowest funded Council per head of population in Wales and spends significantly above its notional formula needs assessment for Education and Social Services given the continued pressures in these services. The Council nevertheless has the third lowest spend per head of all of the Welsh Counties and spend for all services with the exception of Education is benchmarked at low or very low. Council Tax is also low with the 2024/25 Council Tax at 5.63% below the Welsh Average.
- An increasing proportion of the Council's resources year on year are taken up by Schools and Social Care, 68% in 2023/24, 70% in 2024/25 and rising to 71% in the initial proposals for 2025/26.
- For 2025/26 the Council is faced with financial pressures of £29.074M and these total £82.101M across the medium term. The underlying pressures in 2025/26 were £39.905M and there has been an extensive review to manage these down whilst being mindful of there not being future overspends in those areas where pressures have not been accommodated in these proposals.
- Council Tax is currently modelled at a 6.9% increase for 2025/26. Whilst the Settlement was better than anticipated it falls well short of the resource required to meet the growing ALN and Social Care demands and the pressure of the NI increases in the Chancellor's budget on externally provided service provision.
- There is a gap of £8.045M in 2025/26 and £35.540M across the five year medium term which will be met from a mix of reshaping and savings initiatives.
- The Council published it Reshaping Prospectus alongside its draft Corporate Plan in October 2024, the approach to how services would be delivered to meet the Corporate Plan objectives. The Reshaping Programme is central to balancing the budget in 2025/26 and across the medium term. In contrast to previous years almost half of the gap is met from reshaping and transformation with the drive towards sustainable finances.
- There is an overarching Equality Impact Assessment in place for the overall budget proposals and individual assessments against all of the reshaping and savings proposals where appropriate.
- The initial focus has been on 2025/26, given the size of the challenge but there has been progress on developing programmes of reshaping and transformation across the medium term and it is the intention to set out the approach to balancing years two to five in the MTFP in the February report.
- The report also describes the approach taken to developing the budget proposals and of the continuation of the approach of directing resources in line with the Council's Corporate Plan and protecting services supporting the most vulnerable members of the community. There is, nevertheless an extremely difficult balance to achieve, given the desire to continue to deliver a range of core services alongside escalating costs within Schools and Social Care representing 71% in the initial proposals.



	Learning & Skills	Schools	Social Services	Others	Total Pressures
	£000	£000	£000	£000	£000
Adjusted Original Budget	13,872	119,566	96,276	79,147	308,861
Total Pressures	1,575	10,081	13,970	3,448	29,074
Use of Reserves	0	33	0	1,484	1,517
Savings	-512	-1,200	-3,624	-3,690	-9,026
Reverse out Temporary Savings	0	0	0	982	982
Net Funding Increase	1,063	8,914	10,346	2,224	22,547
% Increase					
/(Decrease)	7.66%	7.46%	10.75%	2.81%	7.30%
Net Budget 2024/25	14,935	128,480	106,622	81,371	331,408

- The Council's Reserves are under review and there will be an updated position in the draft budget report at the end of February 2025. They will continue to be held against statutory obligations, capital commitments, known risks and to supporting reshaping and transformation.
- There is now a four week period of consultation with residents and other groups as well as the proposals being subject to review by the Council's scrutiny committees.
- A draft Budget will be brought to Cabinet on 27th February for approval by Full Council on 10th March 2025.

Recommendations

- 1. That Cabinet notes the Council's updated financial position as set out in this report.
- 2. That Cabinet considers and approves the revised funding and spend assumptions, along with the draft reshaping and saving proposals and refers this report and appendices to Scrutiny Committees for their consideration and debate, with all Committee views being referred for scrutiny at the Corporate Performance and Resources Scrutiny Committee and for a composite response to be developed and referred back to Cabinet on 27th February 2025.
- **3.** That Cabinet approves the reshaping and savings proposals as described in the body of this report and appendix to be published for consultation as described in the body of this report.
- 4. That Cabinet approves the fees and charges detailed in Appendix D for consultation, with delegated authority for the agreement of negotiable film charges to be signed off at Chief Officer level in Place Directorate.
- **5.** That Cabinet notes the underlying level of financial pressures not included in the proposals, most notably fully funding pay.
- **6.** That delegated authority is granted to the Chief Executive in consultation with the Executive Leader and Cabinet Member for Performance and Resources to respond to the Welsh Government draft settlement within the consultation timescales.
- 7. That the use of the urgency procedure as set out at section 15.14 of the Council's constitution be agreed to refer the report as described in Recommendation (2) for consideration as soon as possible and to ensure that the Council can respond to the Welsh Government draft settlement within time and in pursuance of Recommendation (5).

Reasons for Recommendations

- 1. It is important for Cabinet to be regularly appraised of the Council's medium term financial position.
- 2. Scrutiny is an essential part of the budget setting process and it is important that the funding and savings assumptions are validated and the savings proposals are realistic and deliverable and will not have any unintended impacts.
- **3.** To ensure the savings proposals are consulted upon widely.
- **4.** To ensure the fees and charges are consulted upon widely ahead of inclusion in the draft budget on 27th for approval, fees and charges being a Cabinet function.
- **5.** To ensure Cabinet is aware that work is in place to manage and mitigate these pressures but do nevertheless represent significant financial risk.
- **6.** To enable the Council to provide a robust response to the consultation of the Welsh Government draft settlement.
- **7.** To ensure that the Initial Budget 2025/26 and Medium Term Financial Plan 2025/26 to 2029/30 Proposals for Consultation report could be presented to Cabinet on 27th

February 2025 for consideration and approval and to ensure that the Council can respond to the Welsh Government consultation on the draft settlement.

1. Background

1.1 Financial Strategy

- **1.2** The underlying principles are unchanged and underpin the budget proposals described in this report:
 - i. **Delivering the Corporate Plan** aligning resources to Council objectives
 - Focus on Supporting the Most Vulnerable these are continuing challenging times with the cost of living crisis impacting on many residents.
 It is more important than ever within financial restraints to target resources at those services supporting the most vulnerable.
 - **iii. Sustainable Finances** finances need to be sustainable over the medium term.
 - iv. **Appropriate Level of Reserves** reserves need to be at an appropriate level and aligned with the Council's key risks.
 - v. **Generating Local Tax Revenue** key controllable revenue stream subject to a policy decision.
 - vi. **Fees & Charges** the Council should look to recover all costs in its approach to fees and charges other than where it consciously offers concessions.
 - vii. **Collective Responsibility to Manage the Finances** a key element of excellent track record in managing its finances is the collective ownership of the finances throughout the Council.
 - viii. Accessible and Transparent Finances the best decisions are based on having the best information available and the Council will strive to continue to present its finances in a way that makes them accessible and readily understandable.
 - ix. **Deliver Best Value** the Council must utilise its finite resources as efficiently as possible.
- **1.3** The Full Strategy is available at:
- **1.4** Financial Strategy 2025/26 to 2029/30
- **1.5 October Chancellor's Budget** (as fully reported in the November MTFP Refresh report for full context)
- 1.6 The first budget of the new Westminster Government was typical of a new Government with a significant change of direction. The Chancellor set out a tax and spend budget to underpin the new Government's aims of investing in public services finances and stimulating increased economic growth.
- 1.7 There was extensive engagement with the Office for Budget Responsibility (OBR) in the delivery of the Budget. Inflation is forecasted at marginally in excess of the 2.0% CPI in the first four years of the Parliament. In addition the OBR forecasts some improvements in growth for years one and two but falling back in later years which are naturally a concern.
 - GDP in 2024: +1.1%, up from 0.8% growth forecast at the March budget

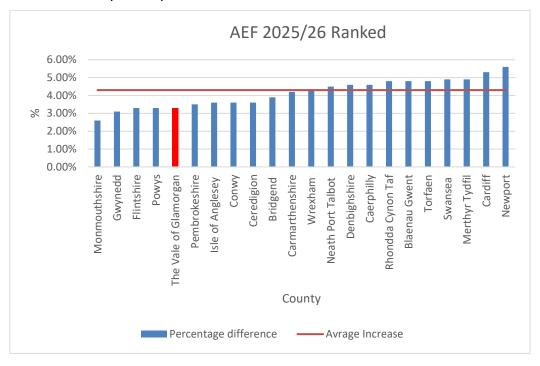
- GDP in 2025: +2%, up from 1.9% growth forecast at the March budget
- GDP in 2026: +1.8%, down from 2.0% growth forecast at the March budget
- GDP in 2027: +1.5%, down from 1.8% growth forecast at the March budget
- GDP in 2028: +1.5% down from 1.7% growth forecast at the March budget
- GDP in 2029: +1.6%, a new forecast
- 1.8 The fiscal stability rule stays in place with a commitment to bring the budget into balance by year five so the Government is not borrowing for day to day spending.
- 1.9 It was very much a tax raising budget with Employer's NI increasing by 1.2% and the threshold reducing from £9,000 down to £5,000. There's an exemption for public bodies but there will nevertheless be a significant impact on the cost of contracted services which will also be impacted by the 6.7% increase in the minimum wage, with the Real Living Wage still to be confirmed. There are also increases in Capital Gains Tax and Inheritance Tax for agricultural property. Also, as much trailed, the VAT exemption for private schools was removed.
- 1.10 There are a number of positives for public expenditure. Of note, all at a UK level, were £2.3Bn for core schools' budgets, £1bn for Special Education Needs and a range of measures for Local Government with at least £1Bn for essential services, £600M for social Care and £230M for Homeless and Rough Sleeping.
- 1.11 The result for Wales is £1.7Bn of consequentials through the Barnett formula. However, whilst this is viewed as an improvement in the order of £1Bn against the forecast earlier in the year much of it was potentially going to be taken by Health with the Chancellor having announced a £22.6Bn increase in the day to day health budget and existing and future pay awards which may be mirrored by Welsh Government. There has been an early written response by the Welsh Government Cabinet Secretary for Finance and Welsh Language and an oral statement in the Senedd.
- 1.12 There was also a very helpful further briefing in the form of a blog from the Wales Fiscal Analysis Team. The £1.7Bn consequentials covers both 2024/25 and 2025/26. The analysis suggests there is an additional £774M in 2024/25 restoring the real terms level of the Welsh Government back to the level expected at the time of the 2021 Spending Review and a large proportion of this will go towards public sector pay awards already agreed for this year. These awards have ranged between 4% and 6% and have been estimated to cost approximately £360M more than the 2% increases assumed when the budget was set. The Welsh Government Budget then increases by a further £930M in 2025/25 (£694M revenue and £235M Capital).
- 1.13 There was positive news for the Council with the £20M Towns Fund monies secured which had been considered at risk and also confirmation of the £20M Levelling Up Funding for the Barry Making Waves project. There is also a further interim year of Shared Prosperity Funding with £900M available across the UK which compares with £400M in 2022/23, £700M in 2023/24 and £1.5Bn in 2024/25.
- 1.14 There is to be a further budget in Spring 2025. There is a Spending Review Planned which will then provide a UK settlement for two years (2026/27 and

2027/28) for revenue and a three year settlement (2026/27 to 2028/29) for Capital. Welsh Government will also be undertaking a spending review, which will likely follow rather than run alongside the UK spending review. The outcomes of these reviews are clearly unknown at present, but they are welcome in terms of supporting financial planning by Local Authorities.

1.15 Welsh Government Settlement

- 1.16 The Welsh Government Settlement was Announced on 10th December with the full details available the following day. There is an increase in Aggregate External Finance (AEF) of £253m or 4.3% on a like for like basis. This comes on top of the additional funding package announced the previous week for the current financial year. Additional support for Local Government pay pressures (£52.3m) and teachers' pay (£18.2m) along with and teachers' pensions (£64m) has been built into the base for 2024/25.
- 1.17 There was a fairly wide range of increases across Wales, the chart below shows the range around the average of 4.3% driven by the funding formula which seeks to distribute resource by need. This is largely a reflection of redistributive effect of the relative size of the taxbase and changes in data, significantly population and pupil numbers.

1.18 Chart 1 – AEF by County



1.19 The lowest increase is in Monmouthshire with 2.6% and the highest is Newport with an increase of 5.6%. Currently, no floor mechanism has been implemented but this is something the Welsh Local Government Association (WLGA) will be making a case for. The cost to the Welsh Government of implementing a floor at 3.5% is around £3m, for a floor at 4% the cost appreciates significantly to £11m. It is intended that a robust response to the Welsh Government settlement will also be issued in advance of the close of the consultation on 24th January and a recommendation is included in this report to allow for that consultation response

to be issued. In outline, the response will make the case for additional funding through the settlement as well as the imposition of a floor so that those lowest funded Councils (including the Vale of Glamorgan) are protected. It will also reference the rising costs of education and social care and the significant challenges in protecting other core services, including those that are directly responsible for the nation's public health and wellbeing such as environmental health, leisure, housing, and green spaces. In addition, it is intended to provide evidence that the funding formula needs to be revised and brought up to date to reflect the perilous state of local government finances.

1.20 Welsh Government has directed the majority of funding through Schools and Social Services as set out in the table below. This is in line with their policy objective of supporting schools and social care but consequently there is a real squeeze on resources for other Council core services.

1.21 Table 1 – SSA Blocks

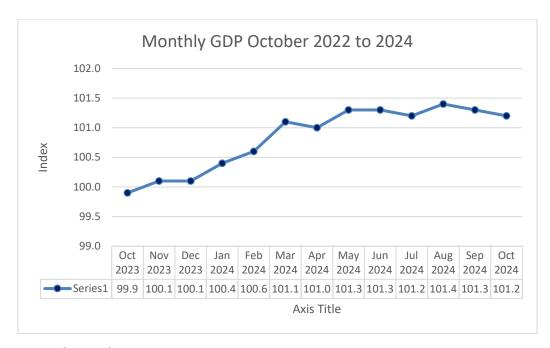
Block	2024/25	2025/26	Change	Change
	£M	£M	£M	%
School Services	2,974,927	3,289,345	314,418	10.57
Other Education	42,013	42,490	477	1.13
Personal Social Services	2,361,239	2,644,867	283,629	12.01
Roads and transport	232,937	233,407	470	0.20
Fire	187,631	210,837	23,207	12.37
Other services	1,346,099	1,376,145	30,046	2.23
Deprivation Grant	22,000	22,000	0	0.00
Council Tax Reduction Scheme	244,000	244,000	0	0.00
Debt financing	305,509	279,799	-25,711	-8.42
Total	7,716,355	8,342,891	626,535	8.12

- 1.22 The allocations for the vast majority of specific grants were also published alongside the main Settlement. WLGA analysis of the grants shows specific revenue grants to be almost cash flat on a like for like basis, increasing slightly from £1.078bn to £1.087bn. There are, however, a number of grants where details of levels are still to be confirmed and this is an area that will need revisiting once further information is forthcoming. One such grant to highlight is the Sustainable Waste Management Grant which was shown as to be confirmed for 2025/26 (it was £16.4m in 2024/2025) and it is at present uncertain how that grant may be impacted by the recent allocation of circa £95M to Councils from the Extended Producer Responsibility system.
- **1.23** Three Homelessness grants are transferred into the Revenue Support Grant:
 - Homelessness No One Left Out Approach £15M

- Homelessness Discretionary Homelessness Prevention £5M
- Homelessness Strategic Posts (Reform) £1.32M
- **1.24** Some of the bigger and more significant reductions in 2025/26 include:
 - Looked After Children Change Fund Supporting Foster Wales reduces from £2M to £200k
 - Local Authority Education Grant Cymraeg 2050 from £9.8M to £8.6M
- **1.25** There are increases in several grant schemes, some of the bigger and more significant include:
 - Local Authority Education Grant Schools Standards increases from £160m to £168M
 - Local Authority Education Grant Reform increases from £59M to £67M
 - Mutual Investment Model Revenue increases from £6m to £12M
- **1.26** General Capital Funding (GCF) and Capital Grants Overall Capital Funding (both GCF and Capital Grants) increase from £954M to £1.040Bn on a like for like basis. The £86M represents a 9% increase.
- 1.27 General Capital Funding (GCF) has increased by £20M from £180M to £200M whilst Transitional Accommodation Capital Programme increases by a similar cash amount (£21M) from £53M to £74M. Other large increases are:
 - Social Sector Medium and High-rise Residential Building Remediation Capital Grant Fund which increases from £13M to £27M
 - Local Government Decarbonisation which increases from £20M to £30M
 - Social Housing Grant increases from £47M to £66M
 - Coal Tip Safety Grant Scheme increases from £17M to £29M

1.28 Future prospects

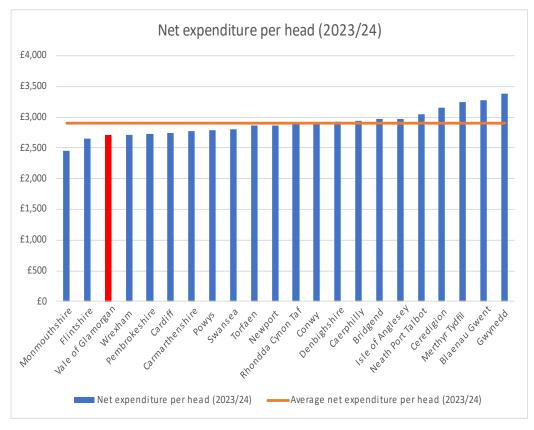
- 1.29 There is a commitment for a three year spending review in the spring which is welcome news and will greatly assist in medium term financial planning. However, the Prime Minister has ruled out future tax rises and the economy will need to perform much better than it has in recent years if there are to be annual settlements for the public sector of the magnitude of the one for 2025/26. As set out in the table below there has only been growth of 1.3% in the past twelve months and worryingly growth fell back 0.1% this October.
- **1.30** GDP October, Inflation November update charts
- 1.31 Chart 2 Monthly GDP



1.32 Council Spending

1.33 The Vale of Glamorgan is a low spending and low taxing Council and is the third lowest funded per head of population of the 22 Welsh Counties. In 2023/24 its net expenditure per head of population was £2,709. Monmouthshire was the lowest at £2,452, Gwynedd the highest at £3,379 and the average being £2,900.

1.34 Chart 3 – Net Expenditure per Head of Population



1.35 The Council has undertaken detailed benchmarking as part of its budget setting continuing with work commenced when setting the budget for the current year.

As well as there being a low spend at an overall level this applies to all most all of the Council's service where they are typically bottom quartile for spend.

1.36 Table 2 – Service Comparators 2023/24

Service	Unit	Wales Max	Wales Min	Vale	Wales Context
		£	£	£	
Adult Social Care	18 +	977.30	502.88	682.80	Low
Central	Head	179.27	25.05	41.48	Very Low
Children's & Families	0-17	2,422.39	1.240.46	1,322.68	Very Low
Cultural & Related	Head	119.31	42.34	54.53	Very Low
Education	0-18	6,715.54	4,800.85	5,824.22	High
Environmental & Regulatory	Head	231.58	113.88	135.17	Very Low
Highways & Transport	Head	165.03	66.13	66.13	Very Low
Housing	Head	399.21	229.20	278.67	Average
Planning	Head	289.07	4.24	37.50	Average
Total		3,378.68	2,451.82	2,709.21	Very Low

1.37 The Council delivers a very wide range of services (as set out below along with the net spend and proportion of the overall Council spend). The two largest spend areas Schools and Social Care accounted for 70% of the Council's spend in 2024/25, up from 68% the previous year and modelling of the current budget proposals below indicates that this proportion will grow still further in 2025/26 and across the medium term. There is little flexibility in much of the Council's spend with, for example, the Council Tax Reduction Scheme of £11.492M being a national scheme (albeit far from fully funded, nationally) and the Fire Levy of £8.311 being a levy set by South Wales Fire.

1.38 Table 3 – Net Expenditure 2024/25

Service	Description	Net	% of Base
		Spend 2024/25	Budget
		£000	%
Schools	Delegated spend for primary, secondary and Special schools including Additional Learning Needs Provision	119,566	39%

Casial Cara	Company consists for contract to		
Social Care	Support services for vulnerable	06.343	240/
	Adults and Children and Young	96,243	31%
	People in our Community.		
Corporate	HR and Payroll; Finance including		
Services and	Council Tax, Rates and Benefits;		
Policy	Legal and Democratic Services; and	14,509	5%
	also ICT and Office Accommodation		
	costs total £5M.		
Learning &	Central support for schools, libraries,	13,872	4%
Skills	arts and cultural provision.	10,072	.,,
Council Tax	Statutory scheme supporting those		
Reduction	on the lowest incomes.	11,492	3%
Scheme			
Waste and	The cost of Waste and Recycling	9,489	3%
Recycling	Services	3,483	3/0
Borrowing	Capital financing costs and	7,622	2%
Costs	investment income	7,022	270
Fire Levy	Payment of the levy to South Wales	0 211	3%
	Fire & Rescue Service	8,311	3%
Highways	The cost of Highways and		
	Engineering including Flood,	5,658	2%
	Drainage and road maintenance		
Other	Leisure, Parks, Street Cleansing and		
Neighbourhood	Supported Bus Services	6,473	2%
Services			
School	Transporting Children and Young		
Transport	People to Mainstream and Special	5,769	2%
	sector schools		
Regeneration	Includes management of the		
and Planning	Planning function including		
	development of the LDP,	3,163	1%
	Regeneration, Country Parks and		
	Tourism services.		
General Fund	Community Safety and	2 200	40/
Housing	Homelessness provision	3,390	1%
Democratic	Democratic Costs		
Costs		1,666	1%
Regulatory	Food safety, animal welfare	1,638	1%
Services			
Total		308,861	100%
	1	l	

1.39 Existing Consultation

1.40 The budget decisions are informed by continuous consultation and engagement undertaken by the Council as well as the targeted consultation following publication of this report. There are two key consultations which are of particular

note, namely Let's Talk about Life in the Vale and the consultation on the Council's new draft Corporate Plan 2025-30.

1.41 Life in the Vale

- 1.42 The Council launched its Let's Talk about Life in the Vale Survey in August 2023. It was run on behalf of the Council by independent researchers at Data Cymru. The survey was different to other Vale wide surveys that the Council had run in the past. It didn't simply ask how satisfied people are with Council services. Instead, there was a genuine attempt to understand what life is like for people living in the Vale of Glamorgan and how public services affect this.
- 1.43 This approach was being taken to enable (wherever possible, within funding constraints) services to be developed in a way that means they will improve people's quality of life, and wherever possible address the issues that matter to those who live in the Vale of Glamorgan.
- 1.44 The survey asked about people's experience of trying to influence decisions in their community. This was to help to give as many people as possible the opportunity to participate and become involved in the decision-making process, shape what the Council does and how it does it.
- 1.45 The survey provided a wealth of data and much of this fed into deliberations on setting the budget for 2024/25 and the finances across the medium term. Much of this remains relevant today.
- 1,892 residents responded to the survey across the Vale of Glamorgan, 65% from Barry and a broadly equal proportion of the remainder from the eastern and western Vale. The largest section of responders (23.8%) was in the 55 to 64 age group and 23.8.% live in the most deprived wards.
- 1.47 Cost of Living was a significant issue for residents. Over 60% had purposely not put their heating on in the last six months and only 44% said they would be able to pay an unexpected but necessary payment of £850.
- 1.48 Residents were asked about their priorities and to rank their importance. The top priority for 42% of the population was 'Easily accessible care and health care services when I or my family need them' and 78.1% ranked this in their top three priorities. Second at 26.6% was 'buy or rent a good quality home' and 47.6% ranked this in their top three. It is reassuring that these are areas that the Council is focusing resources on through its Financial Strategy

1.49 <u>Draft Corporate Plan Consultation</u>

- **1.50** The Council approved its draft Corporate Plan 2025-30 Strong Communities with a Bright Future for consultation at Cabinet on 10th October. An ambitious programme of work has been set to deliver on five new objectives:
 - i. Creating great places to live, work and visit,
 - ii. Respecting and celebrating the environment,
 - iii. Giving everyone a good start in life,
 - iv. Supporting and protecting those who need us and

- v. Being the best Council we can be.
- 1.51 Consultation has been undertaken between 14th October and 8th December2024 with numerous groups and bodies public, partners, staff, Trade Unions, Town and Community Councils and presentations to all scrutiny committees. The output from the consultation is still being assessed and the Plan is being amended across December and January to reflect this feedback. The revised Plan will be considered by Corporate Performance and Resources Scrutiny Committee on 12th February and Cabinet 20th February 2025. The consultation and feedback are naturally important to the Council in helping to form decisions on the allocation of resources and the output from this will feed into the Draft Budget proposals to Cabinet on 27th February 2025.

2. Key Issues for Consideration

2.1 Overview of Current Financial Position and Funding Gap

- 2.2 The Council has underlying pressures of £39.905M. In order to bring forward a balanced budget for consultation a comprehensive review was undertaken in October which fed into the MTFP Refresh report to Cabinet on 28th November. Work has continued on reviewing these cost pressures and at present they have been managed down to £29.074M. The Council is mindful that those pressures not accommodated in the budget do not come forward as overspend in the new financial year and hence the necessary rigour of the exercise undertaken. Those pressures taken forward are summarised in the following paragraphs with the full detail set out in Appendix A(i) and a full analysis setting out those it has not been possible to accommodate in Appendix A(ii).
- 2.3 There have been a number of funding announcements, both the in-year grant announcements and the full Settlement and the outcome of these along with updates to Council Tax planning assumptions brings the forecast funding for 2025/26 up to £21.029M which leaves the Council with a £8.045M gap to address primarily through its Reshaping and Transformation Programme.
- 2.4 There have been a series of changes to funding and cost assumptions since the MTFP Refresh report was approved at Cabinet on 28th November. To support transparency and a full understanding of the current position present a detailed reconciliation is included in Appendix B.

2.5 Table 4 – Overall MTFP Summary

	2025/26	2026/27	2027/28	2028/29	2029/30
	£000	£000	£000	£000	£000
Additional Funding					
Grant Transfers In	6,892	0	0	0	0
Grant Settlement	7,111	2,234	2,257	2,279	2,302
Council Tax	8,543	4,171	4,334	4,503	4,679

Overall Gap	8,045	8,074	6,547	6,440	6,434
Total Pressures	29,074	13,712	12,678	13,222	13,415
Other Pressures	6,872	259	-117	330	275
Capital Financing	0	254	324	89	182
Inflation Non Pay	8,881	5,275	5,275	5,275	5,275
Inflation Pay	11,181	5,325	5,463	5,605	5,750
Demography	1,546	2,652	1,947	1,923	1,933
Investment	595	-53	-214	0	0
Total Additional Funding	21,029	5,638	6,131	6,782	6,981
School Support from Reserves	267	-267			
Use of smoothing Reserves	-1,784	-500	-460	0	0

2.6 Review of Funding Assumptions

2.7 Grant

- 2.8 The Settlement for 2025/26 has been a little more complicated than in previous year as it is effectively a two stage settlement initially grants for pay and pensions awarded in 2024/25. There have been transfers in of £6.892M of which £6.527M was direct from Welsh Government and there was also £0.365M routed though Medr for the Post 16 Schools element.
- **2.9** The full breakdown of these transfers in are set out in the table below.

2.10 Table 5 – Grants Transfers into AEF

	£M
No One Left Out	0.524
Homelessness	0.175
Strategic Coordinator	0.046
Teachers Pay	0.820
Teachers Pensions	2.739
NJC Pay	2.106
Fire Pay	0.038
Fire Pensions	0.119
	6.527

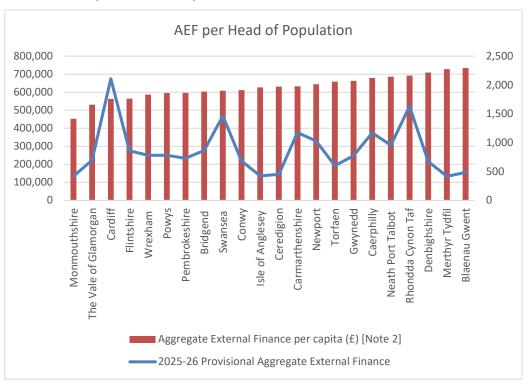
- 2.11 This represents some upside for the Council with the in 2024/25 grant meeting the one off pay and pension pressures and the transfers in now enabling those pressures to be built into the Council's base budget. Delivery of the Rapid Rehousing Strategy has reduced Council reliance on the No One Left Out and Homeless Grant with the former specific grants not built into the base budget meaning that there is £0.699M of headroom from the transfers in.
- 2.12 The Vale of Glamorgan received a 3.3% increase in Aggregate External Finance for 2025/26 which is significantly below the average of 4.3% across Wales. As highlighted above, there was a wide range of increases Monmouthshire the lowest at 2.6% and Newport the highest at 5.6% with some Authorities in the most challenging financial position, especially in North Wales fairing relatively poorly. Consequently, there is potential for a floor to be put in place as part of the final Settlement, which, depending on the positioning of that floor, would benefit the Vale of Glamorgan as well as those Authorities experiencing the greatest financial challenges.
- 2.13 The increase in SSA blocks for the Vale of Glamorgan is broadly in line with the National position, the overall increase in need up by 7.98%, the Wales figure being 8.12%. And as with the Wales position the additional need has been significantly weighted towards Schools and Social Care.
- **2.14** Table 6 Vale of Glamorgan SSA by Block

Block	2024/25	2025/26	Change	Change
	£000	£000	£000	%
School Services	132.310	145.544	13.234	10.00
Other Education	1.569	1.582	0.013	0.81
Personal Social Services	88.010	98.425	10.414	11.83
Roads and transport	8.891	8.945	0.054	0.61
Fire	8.003	8.977	0.974	12.17
Other services	53.059	54.085	1.026	1.93
Deprivation Grant	0.167	0.167	0.000	0.00
Council Tax Reduction Scheme	9.284	9.293	0.008	0.09
Debt financing	9.486	8.548	-0.938	-9.89
Total	310.780	335.566	24.785	7.98

2.15 Grant is calculated as the overall need to spend, i.e. the SSA of £335.566M less notional Council Tax of £112.146M and Redistributed Non Domestic Rates £47.654M. The Council Tax is notional as a standard rate of £1,726 (same for all Welsh Councils) is applied to the tax base of 64,97, which is higher than both the Vale of Glamorgan's current rate of £1,563 and the average £1,650 for Wales. The £1,726 rate does, therefore, assume a significant increase in Council Tax, the equivalent 2024/25 sum being £1,565, an increase of 10.4%.

2.16 The Vale of Glamorgan continues to receive the 2nd lowest AEF per head of population in Wales, £279 less per head than the average. The strength of the tax base is a factor in this but the key drivers are the composition of the SSA formulas for School Services which doesn't recognise ALN costs in an appropriate manner and Social Services which was never properly adjusted for the introduction of the care cap. The Vale of Glamorgan will continue to lobby for these shortcomings to be rectified as well as seeking increased funding for local government and the insertion of a floor of at least 4% for 2025/26 Settlement.

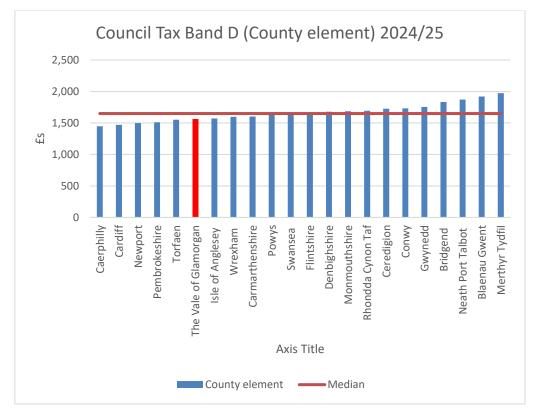
2.17 Chart 4 – AEF per Head of Population



2.18 Council Tax

- 2.19 The Council had been modelling a Council Tax increase of 3.99% across all years of the Medium Term Financial Plan. Whilst the Settlement from Welsh Government was better than anticipated it still falls short of the additional resources required by the Vale of Glamorgan and this has put upward pressure on the likely Councill Tax increase for 2025/26 particularly in respect of the impact of NI increase to be borne by Social Care Providers. The increase is now modelled at 6.9% but this could be eased back if Welsh Government was to increase the size of the settlement following consultation and/or put floor arrangements in place for the Final Settlement.
- 2.20 It is likely that the Council will remain at below median for Council Tax compared with other Welsh counites given that the Council Tax is currently 5.63% below the Welsh median and the financial pressures experienced by the Vale of Glamorgan are being experienced by the rest of Wales too.

2.21 Chart 5 – Council Tax



- 2.22 As well as the rate increase the tax take is also forecast to increase for growth in the tax base and recovery of historical arrears. Cabinet on 19th approved the tax base for 2025/26, there are 63,970 Band B properties which is an increase of 573 compared to 63,397 for 2024/25. Additionally, a review of the number of Single Persons' Discounts being claimed is planned which at a conservative estimate will generate £250K.
- 2.23 The in year recovery rate has been held at 97.1% and performance is approaching this level for 2024/25 as recovery continues to return to pre pandemic level. The Council Tax Team continue to perform well in recovering historical arrears and a further £500K is added to the base budget for 2025/26.

2.24 Reserves

2.25 The Council introduced a 'smoothing' approach to manage transitory pressures when setting the 2023/24 budget and this continues to operate but is now close to unwinding. There was a further review across the summer and autumn following restatement of the position in the Financial Strategy in July. Reserve support for Energy and Cost of Living drop out in 2025/26 and this is the continued approach with matching adjustment being made to the spend forecasts.

2.26 Table 7 – Smoothing Reserves

	2023/24	2024/25	2025/26	2026/27	2027/28
	£000	£000	£000	£000	£000
Corporate Energy	1,200	900	0	0	0

School Energy	1,200	200	0	0	0
Homelessness	200	1,460	960	460	0
Cost of Living	200	100	0	0	0
Risk, Reshaping and	0	84	0	0	0
Investment					
Total Use of	2,800	2,744	960	460	0
Smoothing Reserves					
Movement in Use of	0	-56	-1,784	-500	-460
Reserves					

2.27 Review of Pressures

2.28 Investment £0.595M

- 2.29 There is a need to invest in certain Council provision which ultimately would have a preventative benefit but given the scale of the overall pressures it simply cannot be accommodated. This is regrettable as investment in preventative services has a significant long-term benefit for public services and communities in general. There were investment proposals of £1.633M. However, in pursuing the strategy of reviewing the cost pressures with the aim of reducing them significantly, difficult decisions have had to be taken. For example, it has only been possible to take forward £0.128M of additional Resource Base provision for the specialist satellite base in the delegated schools' budget but not £0.170M provision in Learning & Skills to support disengaged pupils, and the Council have not been able to fund Wake In and Appointeeship support in Adult Social Care. The review has also postponed moving the Council Tax system into the cloud along with investing in apprentices in the team.
- **2.30** There is though, £0.267M short term support to assist schools in addressing the financial challenges they face in setting a balanced budget and £0.200M for the replacement Schools MIS system.

2.31 Demography £1.546M

- 2.32 There are underlying demographic pressures of £4.045M. £0.763M of this is in schools but represents £1.407M additional special school requirement but a £0.644M reduction in mainstream schools with a declining pupil population. It is proposed to only fund £1.0M of the special school growth which effectively squeezes the unit of resource. There is also provision of £0.190M towards the increased transport costs of ALN pupils which is linked to the demographic pressures highlighted in schools.
- 2.33 The remainder of the demographic pressures are in Adult Social Care with £1.000M of the £2.092M sought by the Directorate being taken forward as the forecasts continue to be reviewed. Year on year growth is anticipated and £0.650M per annum is included in future years but these numbers will need to be review annually.

2.34 Pay Inflation £11.181M

2.35 For schools, provision is included in full at 3% for both the 2025/26 Teachers Pay Award and NJC Pay Award for Non Teaching staff and the shortfalls in the

- funding of these awards in 2024/25 have also been addressed along with full provision for the additional employer contributions for Teachers' pension contributions.
- **2.36** For the remainder of Council services the NJC pay award is also forecast at 3% but only 75% of this is built into budget creating an underlying efficiency target for these services. And additionally, it has not been possible to build in the shortfall of the 2024/25 award.

2.37 Price Inflation £8.881M

2.38 Price inflation is the second largest of the Council's pressures, the underlying pressure being £11.392Mand these pressures are across social care and environmental services. Provider fees will be under pressure with the increases in the minimum wage and real living wage to follow as well as the increase in employers' national insurance contributions. The service pressures here had amounted to £8.767M but this has been pared back to £7.071M which includes a contribution towards the NI pressures which will certainly cover the pay pressures highlighted above. Elsewhere, school transport continues to be under pressure and a further £1.000M has been allocated at this stage and £0.450M for the increase in the Fire Levy.

2.39 Capital Financing £0.000M

2.40 There had been £0.092M in the MTFP Refresh report for Capital Financing cost for the Sustainable Communities for Learning Programme. However due to the scheduling of the Programme that requirement is pushed back a year.

2.41 Other Pressures £6.872M

2.42 Pressures of £11.332M have been identified and these have been subjected to the greatest rigour in the initial management review. The majority of the pressures taken forward are in Social Care with the need to 'right size' the Children's and Adults budgets given the overspends in 2024/25 which amount to £4.5M. £0.500M has been allocated for highways repairs albeit the service was seeking £1.000M. £1.323M of pressures for the expansion of special resource places in mainstream schools have not been taken forward with existing provision having to meet this need. A minimal level of pressures has been able to be taken forward across Place and Corporate Resources directorates. At Policy level there is £1.000M for the growth in the Council Tax Reduction Scheme Commitments.

2.43 Reshaping and Savings

- 2.44 The key driver to ensure financial sustainability is the Council's Reshaping Programme. This has emerged over the past two budget cycles and following an outline report to Cabinet in January 2024 the full prospectus was approved at Cabinet on 10th October 2024.
- **2.45** Reshaping Programme Update
- **2.46** The framework contains five interrelated themes:
 - i. Target Operating Model

- ii. Service Transformation
- iii. Strengthening Communities
- iv. Digital Innovation
- v. Economic Resilience
- **2.47** These themes are being used to identify, develop and deliver individual streams of activity within the overarching Reshaping Programme. Sponsors and project managers are in place for all of the elements.

Target Operating Model

- **2.48** This theme considers issues around the Council's processes, people, structure, governance and technology and how the organisation should look and function to deliver our priorities and core activity.
- 2.49 The Council's Target Operating Model (TOM) is the way in which the overall strategy of the organisation (via the new Corporate Plan) will be delivered in strategic terms. Defining the organisation's TOM will take the objectives of the Reshaping Programme and vision of the organisation for Strong Communities with a Bright Future and enable a set of organisation-wide principles to be developed on issues such as structure, delivery models that will/will not be acceptable, the Council's strategic approach to partnership working, how people are managed and developed, as well as decision making, performance and scrutiny approaches. The TOM will provide the direction and enabling activity to deliver the work involved in the other transformation themes, supported by key Council strategies such as the People Strategy, Digital Strategy, Medium Term Financial Plan, Corporate Asset Management Strategy and forthcoming Data Strategy. This theme is both about 'what' we do and also 'how' we do it.

Service Transformation

- **2.50** A key component of the transformation programme will be in considering how individual services can be transformed to make them more sustainable in the medium to longer term.
- 2.51 This theme will take the principles defined by the TOM and apply them to individual services (or combinations of services). Consideration will be given to the best model for operating services, such as in collaboration with partners, by internal reorganisation, the role of digital technology and other service delivery models such as social enterprise, not for profit arms-length trading and others.

Strengthening Communities

- **2.52** This theme will develop the Council as an enabler and facilitator rather than direct provider of some services as well as defining how the organisation interacts with partners.
- 2.53 Work to strengthen our communities is integral to how we transform as an organisation and there are a range of activities underway to take forward this work, reflecting our role as an enabler and facilitator as well as a provider of services.

2.54 This theme will be important as the financial position of the Council means that in the future some services may not be possible to deliver directly (and indeed, as has been seen, are sometimes more appropriately and effectively delivered by others with support of the Council, for example, the previous service transformation to create community libraries which ensured libraries continued to be viable within individual communities).

Digital Innovation

- 2.55 The digital innovation theme will involve the Council seeking to ensure that digital innovation is at the heart of what we do and secures efficiency across the board.
- **2.56** The newly adopted Digital Strategy sets out four areas of digital activity:
 - i. Community & Involvement
 - ii. Organisation & Processes
 - iii. People & Skills
 - iv. Data & Insight
- 2.57 This work will be progressed as outlined in the Digital Strategy and provide significant opportunity to support the other themes, notably Service Transformation and Strengthening Communities.

Economic Resilience

- 2.58 The theme of economic resilience is centred around the Council's role in supporting economic resilience in how to 'level up' and ensure that a place-based approach is effective in the creation of sustainable communities with good employment.
- 2.59 Areas of focus within this theme will include the Council's response to the UK Government's Levelling Up and Transforming Towns funding, alongside the use of Council assets to support economic resilience. The TOM will influence this theme in the Council's approach to working with Capital Region partners in the attraction of business to the county to support sustainable and high-quality jobs.
- 2.60 Reshaping and Savings proposals of £9.026M have been identified which are offset by the reversals of on £0.982M of one off savings in 2024/25 which meets the funding gap of £8.433M. Of the £9.026M reshaping Savings £1.200M is a 1% efficiency target which schools will need to manage and the £7.826M which is set out in detail in Appendix C and summarised in the tables below.
- **2.61** Table 8 Reshaping & Savings Proposals

	2025/26	2026/27	2027/28
	£000	£000	£000
Reshaping	4,098	642	0
Schools Efficiency	1,200	0	0
Savings	3,728	562	0
Total Reshaping and Savings Proposals	9,026	1,204	0

- **2.62** Reshaping proposals represent £4.098M or 45% of the £9.026M identified as savings for 2025/26.
- 2.63 Reshaping and Transformation
- **2.64** Table 9 Reshaping & Transformation

	2025/26	2026/27	2027/28
	£000	£000	£000
Target Operating Model - Other	20	20	0
Target Operating Model - Assets	245	85	0
Target Operating Model - Income	1,041	100	0
Strengthening Communities (including Schools)	0	0	0
Service Transformation	2,692	414	0
Digital	100	23	0
Economic Resilience	0	0	0
Total Reshaping Proposals	4,098	642	0

- 2.65 Savings
- **2.66** A proportion of the proposals and initiatives to address the budget gap have needed to be traditional savings.
- **2.67** Table 10 Savings

	2025/26	2026/27	2027/28
	£000	£000	£000
Savings Proposals	3,728	562	0
Total Savings Proposals	3,728	562	0

2.68 Of the 75 reshaping and savings proposals many have required an Equality Impact to be undertaken. Equality Impact Assessments have been undertaken for all of the reshaping and savings proposals and will be published as part of the consultation process.

2.69 Medium Term Financial Plan

2.70 The Council is committed to ensuring its finances are sustainable in the medium and long term. Officers are working on reshaping and transformation initiatives beyond 2025/26 and whilst, given the enormity of the pressures 2025/26 has been the focus of this report, proposals for 2026/27 to 2029/30 will come forward in the draft Budget to Cabinet on 27th February.

2.71 Service Analysis

- 2.72 The Council continues to target its limited resources its Corporate Plan objectives and those services which residents have indicated are priorities in a number of consultations including on the Corporate Plan itself and the Life in the Vale across autumn 2023.
- 2.73 There has been a concerted effort to pass through the SSA increases for School Services and Social Services and this has been largely achieved but has been particularly difficult for 2025/26 given the wide disparity in the growth in the

individual SSA funding blocks in the Settlement from Welsh Government. There isn't a direct alignment between the blocks and the organisation of the Council's directorates, Home to School Transport with growth of £1.190M counting against the Schools Block but managed in Environment and Housing.

2.74 Table 11 – Service Analysis

	Learning	Schools	Social	Others	Total
	& Skills	30110013	Services	Others	Pressure
	& SKIIIS		Services		
					S
	£000	£000	£000	£000	£000
Original Budget	13,872	119,566	96,276	79,147	308,861
Pressures					
Investment	467	128	0	0	595
Demographic	0	356	1,000	190	1,546
Inflationary	0	0	7,896	985	8,881
Inflationary – Pay	288	9,698	410	785	11,181
Other Pressures	820	- 101	4,664	1,488	6,871
Capital Financing	0	0	0	0	0
Total Pressures	1,575	10,081	13,970	3,448	29,074
Use of Reserves	0	33	0	1,484	1,517
Savings	- 512	- 1,200	-3,624	- 3,691	- 9,026
Reverse Out Temporary Savings	0	0	0	982	982
Net Funding Increase	1,063	8,914	10,346	2,224	22,547
% Increase	7.66%	7.46%	10.75%	2.81%	7.30%
/(Decrease)					
Net Budget 2025/26	14,935	128,480	106,622	81,371	331,408

2.75 Fees and Charges

- **2.76** The proposed fees and charges for 2025/26 are detailed in full in Appendix D.
- 2.77 A standard approach to fees and charges has been adopted for existing charges with increases in the main being at 3% to ensure the fees and charges continue to cover cost. CPI dipped to 1.7% in September 2024, but this is not representative of the cost pressures being experienced by the Council with pay having a greater impact.
- 2.78 There are a number of new charges for 2025/26 which are primarily born out of the Reshaping and Transformation initiatives the key headlines are summarised by Directorate below.

- Place Appendix D(i) A number of new charges were introduced in 2024/25 for Pre application advice and other Development Management Services and the introduction of these new products link to a saving of £20k for 2025/26. A new charge has also been implemented for 2025/26 for Camper Vans in Country Parks and a new consolidated filming fee has also been included. A number of charges have been held as they have been considered as being relatively too expensive and demand and hence overall income is more likely to increase by taking this approach. Filming operates across a number of the Council's directorate with oversight by Place directorate, guide prices are in operation and negotiation will be signed off by a Place Chief Officer.
- 2.80 Social Services Appendix D (ii) Fee increases are broadly in line with the 3% increase. Telecare fees have been expanded and increased and are aligned with a proposed £20k increase for 2024/25. An additional detailed property valuation fee has been outlined for property cases where a property is held abroad, these charges would be agreed on a case by case basis commensurate with the costs of completing the property valuation and the complexity of the case.
- 2.81 Learning and Skills Appendix D (iii) A number of fee increases across Penarth Pier Pavilion, Libraries and Adult and Community Learning are in excess of 3% as part of a move to a cost recovery model in these service areas. With increases from 4% to 17% at the Pier Pavilion reflecting increased cost recovery and market rates for wedding and premises hire. Increases in fines at libraries are 8% with room booking prices increasing from between 5% to 10% for some of the makerspace premises. A new charge has been introduced for digital commercial advertising for 2025/26. The Adult and Community Learning Charges increase by 8% and 9%. There were a number of income targets set as part of the 2024/25 budget which these price changes will support the achievement of.
- 2.82 Corporate Resources Appendix D (iv) In the Corporate Resources Directorate there are a number of fees and charges that have been increased by more than 3% to maximise cost recovery. A number of the wedding related charges in Registrars have been increased via Delegated Powers to enable future years bookings to be taken with increases ranging from 4.2% to 7.4%. Legal and Land charges have been increased by around 5%. Land charges fees increased in line with national averages, and an hourly rate introduced for Environmental Information Requests (EIR) increased in line with inflation since last being reviewed in 2018. The Human Resources charges reflect the statutory fee increase for DBS checks of 2.9%.
- 2.83 Environment and Housing Appendix D (v) Charges in the Directorate have been broadly increased by 3%. Charges for Car Parks will be set as part of the Car Parking Cabinet Report. Season Tickets for Car Parks have been held so that they remain affordable for residents. It is proposed that some Greenlinks charges have increased at between 14% to 20% which helps support the viability of the service. The Bulky Household waste charge is proposed to be increased by 11% for 2025/26 to ensure cost recovery. This appendix also includes the cemetery prices as provided by Barry Town Council.

2.84 Reserves

- 2.85 The Council is continually reviewing its reserves and has established a clear approach and rationale for the reserves it holds, being regulatory, to meet service and capital commitments, address risk and facilitate investment and reshaping. As at 30th September Council was forecasting its overall level of reserves to be £52.377M at 31st March 2025 a reduction of £23.877M on the £76.254 as at 31st March 2024. A significant element of this reduction was planned but there has also been unplanned drawdown due to the in-year pressures in ALN and Social Care demand as well as a growing number of deficits in the Vale of Glamorgan's schools.
- 2.86 There is continual review of the Council's reserves with a particular focus during budget setting and year end. The table below sets out the current forecasts with but an updated table will be brought forward in the February Draft Budget report when the current review is complete. There will be a need to replenish risk reserves but also the challenge to ensure sufficient resources are in place to support the Council's ongoing reshaping and transformation ambitions.

2.87 Table 12 – Reserves Forecast

As at	Estimated	Estimated	Estimated	Estimated	Estimated	Estimated
	Balance	Balance	Balance	Balance	Balance	Balance
	31/03/25	31/03/6	31/03/27	31/03/28	31/03/29	31/03/30
	£000	£000	£000	£000	£000	£000
General Fund	11,107	11,107	11,107	11,107	11,107	11,107
Insurance	4,878	4,878	4,878	4,878	4,878	4,878
Service Reserves						
Learning and Skills	763	763	763	763	763	763
Social Services	=823	823	823	823	823	823
Neighbourhood	2,337	522	47	47	47	47
Services	2,337	522	47	47	47	47
Corporate	420	375	329	329	329	329
Resources	420	373	323	323	323	323
Place	1,711	1,426	1,093	1,009	1,009	1,009
Other Service	1,985	2,027	2,041	1,833	1,846	1,858
Reserves	1,505	2,027	2,041	1,033	1,040	1,030
Other Corporate	563	421	275	275	275	275
Risk and Smoothing						
<u>Reserves</u>						
Homelessness and	4,264	3,844	3,444	3,044	2,644	2,644
Housing Reserve	4,204	3,044	3,444	3,044	2,044	2,044
Cost of Living	171	171	171	171	171	171
Pay Pressures	3,727	3,727	3,727	3,727	3,727	3,727
Energy Pressures	336	336	336	336	336	336

Legal	1,579	1,475	1,368	1,258	1,144	1,027
Project Zero	1,464	1,338	1,429	1,519	1,603	1,603
Investment and Growth Fund	0	0	0	0	0	0
Reshaping Risk and Investment	1,945	1,598	1,296	1,166	1,032	894
Corporate Landlord	2,654	2,211	2,110	2,110	2,110	2,110
Digital Reshaping	1,171	1,073	1,035	996	955	913
Capital Reserves						
Capital	3,571	1,557	1,528	1,528	1,528	1,528
Capital Regeneration and Levelling Up	2,034	2,034	2,034	2,034	2,034	2,034
Independent Living	500	500	500	500	500	500
Sub Total	48,003	42,206	40,334	39,453	38,861	38,576
Ring Fenced Reserves						
Schools	0	0	0	0	0	0
Other Ringfenced Schools	748	748	748	748	748	748
Housing Revenue Account	4,192	4,232	4,474	2,095	2,115	2,172
Total Reserves	52,943	47,186	45,556	42,296	41,724	41,496

2.88 Next Steps and Consultation

- 2.89 The proposals in the report are now subject to a four week consultation with residents and other interested groups. It, therefore, runs to 12 noon on Friday 14th February which provides opportunity to assess and feed in the draft Budget to Cabinet on 27th February which will be published Friday 21st February 2025 so still a fairly tight turnaround. Alongside this, it is also proposed to respond to Welsh Government on the draft settlement.
- 2.90 The proposals are also subject to scrutiny with the Council's scrutiny committees being ask both to review the funding and spend assumptions as well as the reshaping and savings initiatives proposals. The views of the Scrutiny Committees will be fed back through to Cabinet by Corporate Resources and Performance Scrutiny Committee.
- **2.91** During this period the revised Corporate Plan 2025-30 will also be approved and feedback from this work will also be used to inform the final budget proposals.

2.92 Timetable

2.93 Table 13 below sets out the key dates over the next two months to conclude work on setting the 2025/25 Budget and 2025/26 to 2029/30 Medium Term Financial Plan.

2.94 Table 13 – Timetable

Date	Body	Activity
16th January 2025	Welsh Government	Close of consultation on provisional Welsh Government Settlement.
19th January 2025	Community & Partners, including Trade Unions and Public Service Board	Consultation on budget proposals
February 2025	Scrutiny	Review estimates and savings proposals.
		First meeting 3rd February Learning and Culture to last 19th February Corporate Performance and Resources.
14th February 2025	Community and Partners, including Trade Unions and Public Services Board	Consultation on the budget proposals closes
27th February 2025	Cabinet	Draft Budget
Late February/Early March 2025	Welsh Government	Final Grant Settlement
10th March 2025	Council	Agree Budget

3. How do proposals evidence the Five Ways of Working and contribute to our Well-being Objectives?

- 3.1 The delivery of the Council's Corporate Plan and wellbeing objectives is significantly influenced by the available finance to deliver services. This report provides the context in which the Council will be operating in the immediate and medium term.
- 3.2 This report provides an immediate and medium-term projection of the Council's financial position, however the decisions to be taken on the Financial Strategy in the coming months will be influenced by the need to think about the longer term implications of decisions, including the continued lobbying of Welsh Government for genuine multi-year financial settlements to enable better forecasting and

- projection of budgets. It is challenging to plan ahead with a single year settlement albeit there has been an indication of real terms reductions in future years.
- 3.3 The approach to setting a balanced budget described in the body of this report includes reference to collaboration and the value of this approach has been well evidenced in recent years, most notably in the response to the pandemic, where the pooling of resources (whether financial, capacity or expertise) has resulted in improved outcomes and better value for money. The Financial Strategy places emphasis on supporting the most vulnerable, and the proposals in this budget demonstrate how the Council is continuing to resource preventative services.
- 3.4 The report sets out proposals for consulting widely on the Council's budget, demonstrating the importance being placed on involving people in decision making and these proposals have been informed by the use of insight gained through engaging on the Council's Annual Self Assessment and in the production of the Annual Delivery Plan for 2024/25. In understanding the views of others through this process, decisions will be taken in an integrated way both internally and externally.

4. Climate Change and Nature Implications

4.1 The Council's response to the declaration of Climate and Nature Emergencies (in 2019 and 2021 respectively) involves significant Council-wide activity to deliver. The ability to respond to these plans will be impacted by the availability of financial resources to deliver them. The Council has established this area of work as a priority through the current and draft Annual Delivery Plan 2024/25 and therefore will continue to resource activity as far as possible, in conjunction with other priorities.

5. Resources and Legal Considerations

Financial

5.1 The financial considerations are set out in the body of the report.

Employment

- 5.2 Salaries and wages are a major element of the Council's overall spend and the inflationary impact of the pressures represents a significant proportion of growth set out as part of these draft proposals.
- 5.3 There has only been a modest settlement from Welsh Government and the detailed review of pressures presents a challenging savings and efficiencies target of £9.026M for 2025/26 as a consequence of which there is likely to be an employment impact associated with these savings.
- **5.4** The attached savings schedules indicate service reviews taking place which may have an impact on FTEs.

5.5 Where there are such potential impacts, the Council will follow its existing policies and procedures and ensure that there is full engagement with staff and the Trades Unions. Further, some of the potential impact will reduce through turnover or redeployment

Legal (Including Equalities)

- 5.6 The Council is required under statute to fix its Council Tax for the financial year 2025/26 by 11th March 2024 and to do so will have to agree a balanced revenue budget by the same date.
- 5.7 The Financial Strategy and process for approving the 2025/26 Budget and MTFP at Council in March 2025 will aligned to the Council's new agreed Corporate Plan 'Working Together for a Brighter Future' 2025 and the 2025/26 Annual Development Plan which is currently being developed.
- 5.8 The budget proposals as set out in the report has due regard to the requirements of the Council's Strategic Equality Plan including the Equalities Act 2010 and Public Sector Equality Duty for Wales. The subsequent development of specific proposals and strategies set out in the report will require the completion of Equality Impact Assessments. This involves systematically assessing the likely (or actual) effects of policies on individuals who have a range of protected characteristics under the Act.

6. Background Papers

Financial Strategy Cabinet 18 July 2024

Reshaping Prospectus Cabinet 10 October 2024

Draft Corporate Plan Cabinet 10 October 2024

MTFP Refresh Cabinet 28 November 2024

Cost Pressures Appendix A(i)

Description		Adjusted	2026/27	2027/28	2028/29	2029/30	Category of Growth
		2025/26	2222	2222	2222		
		£000's	£000's	£000's	£000's	£000's	
Directorate: Learn	ing and Skills						
Delegated Schools	S						
Schools	Special school demographic increase - Demographic	1,000	1,274	1,274	1,274	1,274	Demographic
	increase in pupils requiring placement in special school						
	Ysgol Y Deri						
Schools	Demographic Decrease in mainstream pupils	-644	-462	-367	-391	-381	Demographic
	(negative cost pressure) - The 2025/26 negative cost						
	pressure is based on a reduction in pupils from the						
	January 2023 plasc to the Janaury 2024 plasc. The						
	projections for 2026/27 onwards are estimated and under						
	annual review						
Schools	Satellite specialist resource bases in secondary	128	0	0	0	0	Investment
	schools Develop satellite bases in Llantwit, Stanwell,						
	Cowbridge, St Cyres and St Richard Gwyn to address the						
	exponential increase in social, emotional and						
	communication needs. Staffing would include a 0.5 FTE						
	teacher, 1x L4 HLTA and 0.5 x L3 LSA at each satellite						
	base at a cost of approx £64k per base).						

Description		Adjusted	2026/27	2027/28	2028/29	2029/30	Category of Growth
		2025/26					
		£000's	s'000 2	2000's	£000's	s'000 2	
Schools	Expand Hafan primary resource base for Social and	199					Pressure
	Emotional needs - The biggest gap in provision for SEMH						
	is in the primary sector. There is a need to improve and						
	extend provision in Hafan for high-end needs to avoid the						
	over dependence on out of county placement through an						
	extra primary class at Hafan with 1 FTE teacher, 1 x L4						
	HLTA and 3 x L3 LSAs						
Schools	Additional Learning Needs in mainstream schools - to	0	0	0	0	0	Pressure
	retain pupils in the mainstream sector and ease pressure						
	on specialist placements and Ysgol Y Deri mainstream						
	schoos need support to carry out statutory duties to						
	deliver local interventions. ALN interventions can't be						
	prioritised meaning that the LA is being requested to						
	maintain IDPs. Normally would generally be expected to						
	be provided by mainstream schools.						
Schools	Schools Teaching pay Award 25/26	3,492	2,670	2,750	2,832	2,917	Inflationary - Pay
Schools	Schools Non-teaching pay Award 25/26	1,138	1,172	1,207	1,244	1,281	Inflationary - Pay
Schools	Schools Teaching pay Award 24/25	1,116	0	0	0	0	Inflationary - Pay
Schools	Schools Non-teaching pay Award 24/25	760	0	0	0	0	Inflationary - Pay
Schools	Energy Step Down	-200	0	0	0	0	Pressure
Schools	FSM Step Down	-100	0	0	0	0	Pressure
Schools	Teachers Superannuation - 5% increase	3,192	0	0	0	0	Inflationary - Pay
Delegated Schools		10,081	4,654	4,864	4,959	5,091	
Central Learning and	I Skills						

Description		Adjusted	2026/27	2027/28	2028/29	2029/30	Category of Growth
		2025/26 £000's	£000's	£000's	£000's	s'000£	
Learning & Skills	Specialist Head Teacher consultancy support - to assist	214	0	-214	0	0	Investment
	schools with recovery plans for deficit schools, in						
	particular in relation to transformation of teaching and						
	learning. (two year project)						
Learning & Skills	Schools Procurement Officer - To provide contract	53	-53	0	0	0	Investment
	support to schools and consider the feasibility of total						
	school contracts on mass with certain supliers in order to						
	achieve efficiencies. Grade 9						
Learning & Skills	Expand Welsh Medium ALN specialist resource bas e at	0	99	74	0	0	Pressure
	Gwaun Y Nant - in order to meet the increasing demand						
	for pupils with autism and anxiety in the WM primary						
	sector, and reduce the number of pupils requiring a						
	specialist placement in Ysgol Y Deri, a new Welsh medium						
	resource base was piloted and following consultation has						
	now been established. (Allocated to Central Education for						
	Delivery)						
Learning & Skills	Out of county complex needs placements. There is a	500	0	0	0	0	Pressure
	significant increase in the number of placements out of						
	county placements or with independent providers due to						
	the lack of in-house provision to meet increasingly						
	complex ALN.						

Description		Adjusted	2026/27	2027/28	2028/29	2029/30	Category of Growth
		2025/26					
		s'000 2	2000's	2000's	2000's	£000's	
Learning & Skills	Reduction in Out of County Income - income from other	320	184	129	105	0	Pressure
	LAs in respect of placements in Ysgol Y Deri from Out of						
	County is reducing each year as existing pupils become						
	school leavers. There are less places available for out of						
	county pupils at Ysgol Y Deri as more places are required						
	by Vale of Glamorgan Pupils.						
Learning & Skills	New cloud based MIS platform for schools with Arbor	200	0	0	0	0	Investment
Learning & Skills	Pay Award (non-schools) Central Learning and Skills Staff	248	350	350	350	350	Inflationary - Pay
Learning & Skills	Teachers Superannuation (Non-schools) for centrally	40	0	0	0	0	Inflationary - Pay
	funded staff-5% increase						
Learning & Skills	Revenue impact of additional Sustainable Communities	0	147	55	24	50	Capital Financing
	for Learning St Richard Gwyn - Revenue cost of borrowing						
Learning & Skills	to progress the scheme Revenue impact of additional Sustainable Communities	0	0	120	13	0	Capital Financing
Learning & Okiks	for Learning Ysgol Iolo - Revenue cost of borrowing to		o l	120	13	J	Capitat i mancing
	progress the scheme						
Central Learning an		1,575	727	514	492	400	
Total Learning and S		11,656	5,381	5,378	5,451	5,491	
Directorate: Social S							
Children Services							
Social Services	Practitioner Manager in Intake	64					Pressure
Social Services	Provider Fees - Additional funding for third party providers in 2025/26	825	500	500	500	500	Inflationary
Social Services	External Placements - Pressure on 2024/25 Budget	3,000					Pressure

Description		Adjusted	2026/27	2027/28	2028/29	2029/30	Category of Growth
		2025/26					
		£000's	£000's	£000's	£000's	£000's	
Social Services	External Placements - Demographic Projections	0	1,000	200	200	200	Demographic
Total Children Service	es	3,889	1,500	700	700	700	
Adult Services							
Social Services	Provider Fees - Additional funding for third party providers	7,071	4,500	4,500	4,500	4,500	Inflationary
Social Services	Adjusting Base Budget Adult Placements	1,500	0	0	0	0	Pressure
Social Services	Demographic Pressures - increased numbers of people	1,000	650	650	650	650	Demographic
	requiring care and support						
Adult Services		9,571	5,150	5,150	5,150	5,150	
Resource Manageme	ent and Safeguarding						
Social Services	Care Home Additional Funding	100	0	0	0	0	Pressure
Total Resource Mana	agement and Safeguarding	100	0	0	0	0	
Social Services	Pay Award Non Schools Social Services	410	399	407	415	424	Inflationary - Pay
Total Social Services		13,970	7,049	6,257	6,265	6,274	
Environment and Ho	using						
Environment and	Waste Contract Contractual Inflation and New	0	75	75	75	75	Inflationary
Housing	Developments						
Environment and	Cost of B&B Homelessness Accommodation	-500	-500	-445	0	0	Pressure
Housing							
Environment and	Strategic Housing Coordinator	46	0	0	0	0	Pressure
Housing							
Environment and	Highway Repairs - Increased costs of footway and	500	200	200	200	200	Pressure
Housing	carriageway repairs due to continued underfunding of						
	highway and footway resurfacing / refurbishment.						
Environment and	Ash Die Back	100	0	0	0	0	Pressure
Housing							

Description		Adjusted	2026/27	2027/28	2028/29	2029/30	Category of Growth
		2025/26					
		£000's	£000's	£000's	£000's	£000's	
Environment and	Asset Maintenance Neighbourhood Services Asset	0	50	50	0	50	Pressure
Housing	Repairs						
Environment and	Pay Award Non Schools General Fund Housing	29	22	22	23	23	Inflationary - Pay
Housing							
Environment and	Pay Award Non Schools Neighbourhood Services	259	336	343	350	357	Inflationary - Pay
Housing							
Total Environment a	nd Housing	434	183	245	647	705	
Environment and Ho	using - Schools Transport						
Environment and	School Transport - Inflationary increase for School	1,000	200	200	200	200	Inflationary
Housing	Transport reflecting rising fuel costs and shortage of						
	drivers and providers in the market.						
Environment and	ALN transport - The cost of transport for the Demographic	190	190	190	190	190	Demographic
Housing	increase pupils Ysgol y Deri,						
Total Environment a	nd Housing - Schools Transport	1,190	390	390	390	390	
Place							
Place	Regional Local Development Plan - cost of public	0	150	-150	0	0	Pressure
	enquiry and Programme Officer						
Place	Pay Award Non Schools Place	102	84	86	88	89	Inflationary - Pay
Total Place		102	234	-64	88	89	
Directorate: Corpora	ite Resources						
Corporate Resources	Contract Inflation on Various ICT Contracts	35	0	0	0		Inflationary
Corporate Resources	Coroner	25	25	25	25	25	Pressure
Corporate Resources	Network management & Security licence	115	0	0	0		Pressure

Description		Adjusted	2026/27	2027/28	2028/29	2029/30	Category of Growth
		2025/26 £000's	£000's	£000's	£000's	£000's	
-	Occ Health - Ongoing cost pressure for the provision of an occupational health service, these costs include GP support, counselling support services, wellbeing, medical provisions and flu vaccinations	100	0	0	0		Pressure
•	Data Centre - Following the over-heating incident, it was identified that a higher level of service was required for Data Centre cooling	23	0	0	0		Pressure
Corporate Resources	Firewalls - Ongoing maintenance and support for Firewalls, previous 5 years were included in Capital Bid	35	0	0	0		Pressure
•	Registars - Proposed changes to birth and death registrations arising from a Home Office project for the digital transformation of the service.	0	51	0	0		Pressure
Corporate Resources	Backups - Ongoing maintenance and support for Backups, previous 5 years were included in Capital Bid	45	0	0	0		Pressure
,	Microsoft Licenses - The Enterprise Agreement we currently have is due for renewal in 2025 and the new DTA24 pricing agreement framework is not currently available. This pressure covers a potential 10% increase in costs.	100	0	0	0		Inflationary
Corporate Resources		-700	0	0	0	0	Inflationary
Corporate Resources	Pay Award Non Schools Resources	395	292	298	304	310	Inflationary - Pay
Total Corporate Reso	ources	173	368	323	329	335	

Description		Adjusted	2026/27	2027/28	2028/29	2029/30	Category of Growth
		2025/26	000010	000010	000010	000010	
		£000's	2000's	£000's	2000's	£000's	
			_	_	_		
Policy	Members Remuneration - Independent Remuneration	100	0	0	0		Inflationary
	Panel for Wales Draft Annual Report						
Policy	Fire Levy - additional funding to be passported to Fire	450	0	0	0	0	Inflationary
	Service						
Policy	Council Tax Reduction Scheme	1,000	0	0	0	0	Pressure
Policy	City Deal - Revenue Costs Associated with Prudential	0	107	149	52	132	Capital Financing
	Borrowing for the Council's Contribution						
Total Policy		1,550	107	149	52	132	
	•				•		
Total Cost		29,074	13,712	12,678	13,222	13,415	
Pressures							
					•		
		2025/26	2026/27	2027/28	2028/29	2029/30	Total
Investment		595	-53	-214	0	0	328
Demographic		1,546	2,652	1,947	1,923	1,933	10,001
Pressure		6,872	259	-117	330	275	7,619
Inflationary - Pay		11,181	5,325	5,463	5,605	5,750	33,324
Inflationary		8,881	5,275	5,275	5,275	5,275	29,981
Capital Financing		0	254	324	89	182	849
Total		29,074	13,712	12,678	13,222	13,415	82,101

Appendix A(ii) Cost Pressures Review Analy	ysis				Schools		Lea	arning & Skil	ls	S	ocial Servic	es	Enviro	onment & Ho	ousing		Place		Co	rporate Res	sources		Policy			Total	
	Adjusted Ra	w D	ifference								Raw	Difference			Difference	1 1		Difference	1 1		Difference	1					erence
				£000s £	000s £0	000s	£000s	2000s £	E000s	£000s	£000s	£000s	£000s	£000s	£000s	£000s	£000s	£000s	£000s	£000s	£000s	£000s	£000s	£000s	£000s	2000s 2000 2	10s
Investments	400	470	050	400	470	050	•	•					•		,		•			•			•	•	400	470	050
Resource Base	128	478	-350	128	478	-350	0	0	0	0	0	U	0	0	()	0 0	'	0	0 (0	0	0 128	478	-350
School Funding	267	409	-142	267	409	-142	ا	470	470	0	0	0	0	0	()	0 0	'	0	0 (0	0	0 267	409	-142
Disengaged Pupils Provision	0	170	-170	0	0	0	ol ol	170	-170	0	U I		0	0	(0	0 0	'	0	0 (0	0	0 0	170	-170
Pre Birth Programme	0	71	-71	0	0	0	0	0	0	0	71	-71	0	0	()	0 0	'	0	0 (0	0	0	0 0	71	-71
Cloud MIS System Schools	200	245	-45	0	0	0	200	245	-45	0	U I	0	0	0	()	0 0	'	0	0 (0	0	0	0 200	245	-45
Care Home Additional Wake In	0	77	-77	0	0	0	0	0	0	0	77	-77	0	0	(0 (0	0 0	<u>'</u>	0	0 (0 (0	0	0 0	77	-77
Corporate Appointee	0	27	-27	0	0	0	0	0	0	0	27	-27	0	0	(0	0 0	'	0	0 (0	0	0	0 0	27	-27
Cloud System Exchequer	0	100	-100	0	0	0	0	0	0	0	0	0	0	0	(0 (0	0 0	1	0 10		l l	0	0	0 0	100	-100
Revenues Assistant	0	56	-56	0	0	0	0	0	0	0	0	0	0	0	(0 (0 0		_	56 -56		· ·	0	0 0	56	-56
	595	1,633	-1,038	395	887	-492	200	415	-215	0	175	-175	0	0	(0 (0	0 0) 	0 15	56 -156	6 (0	0	0 595	1,633	-1,038
<u>Demography</u>																											
Mainstream Pupils	-644	-644	0	-644	-644	0	0	0	0	0	0	0	0	0	(0 (0	0 0	1	0	0 (0	0	0	0 -644	-644	0
Special School Pupils	1,000	1,407	-407	1,000	1,407	-407	0	0	0	0	. 0	0	0	0	(0 (0	0 0	ľ	0	0 (0	0	0	0 1,000	1,407	-407
External Children's Placements	0	0	0	0	0	0	0	0	0	0	0	0	0	0	(0 (0	0 0	1	0	0 (0 (0	0	0 0	0	0
Adults Placements	1,000	2,092	-1,092	0	0	0	0	0	0	1,000	2,092	-1,092	0	0	(0 (0	0 0	1	0	0 (0 (0	0	0 1,000		-1,092
Special School Transport	190	190	0	0	0	0	0	0	0	0	0	0	190		(0 (0	0 0		0	0 (0 (0	0	0 190	190	0
	1,546	3,045	-1,499	356	763	-407	0	0	0	1,000	2,092	-1,092	190	190	(0 (0	0 0)	0	0 (0 (0	0	0 1,546	3,045	-1,499
Pay Inflation																1						1			1 .	•	
Schools Pay Award	6,506	6,506	0	6,506	6,506	0	0	0	0	0	0	0	0	0	(0 (0	0 0	ıl	0	0	0 (0	0	0 6,506	6,506	0
Teachers Pension	3,232	3,232	0	3,192	3,192	0	40	40	0	0	. 0	0	0	0	(0 (0	0 0	ıl .	0	0	0 (0	0	0 3,232	3,232	0
Local Government Pay	1,443	2,765	-1,322	0	0	0	248	443	-195	410	826	-416	289	616	-327	7 102	2 18	4 -82	39	95 69	96 -302	2 (0	0	0 1,443		-1,322
	11,181	12,503	-1,322	9,698	9,698	0	288	483	-195	410	826	-416	289	616	-327	7 102	2 18	4 -82	2 39	95 69	96302	2 (0	0	0 11,181	12,503	-1,322
Non Pay inflation																											
Provider Fees Children Placements	825	1,185	-360	0	0	0	0	0	0	825	1,185	-360	0	0	(0 (0	0 0		0	0	0 (0	0	0 825	1,185	-360
Provider Fees Adults Placements	7,071	8,767	-1,696	0	0	0	0	0	0	7,071	8,767	-1,696	0	0	(0 (0	0 0		0	0	0 (0	0	0 7,071	8,767	-1,696
Fire Levy	450	450	0	0	0	0	0	0	0	0	0	0	0	0	(0 (0	0 0		0	0	0 450	0 45	50	0 450	450	0
Members Remuneration	100	200	-100	0	0	0	0	0	0	0	0	0	0	0	(0 (0	0 0		0	0	0 100	0 20	00 -10	0 100	200	-100
ICT Contract Inflation	135	165	-30	0	0	0	0	0	0	0	0	0	0	0	(0 (0	0 0	13	35 16	-30	0 (0	0	0 135	165	-30
Other Contract Inflation	0	325	-325	0	0	0	0	0	0	0	75	-75	0	250	-250	ol d	0	ol o	,	0	0	0	0	0	0 0	325	-325
School Transport	1,000	1,000	0	0	0	0	0	0	0	0	0	0	1,000	1,000	(0 (0	0 0)	0	0	0	0	0	0 1,000	1,000	0
Energy Step Down	-700	-700	0	0	0	0	0	0	0	0	0	0	0	0	(ol d	0	ol o	-70	00 -70	00	0	0	0	0 -700	-700	0
	8,881	11,392	-2,512	0	0	0	0	0	0	7,896	10,027	-2,132	1,000	1,250	-250	0 (0	0 0	-56			0 550	0 65	50 -10			-2,512
Pressures			ŕ									,		,													,
Resource Base	199	625	-426	199	625	-426	0	0	0	0	0	0	0	0	(ه اه	0	ol o	,	ol	0	0	ol	0	0 199	625	-426
School Pressure Step Down	-300	-300	0	-300	-300	0	ol	ol	0	0	l o	I o	0	0	(ه اه	ol	ol o	,	0	0	0	o	0	0 -300	-300	0
ALN Mainstream	0	778	-778	0	778	-778	0	0	0	0	0	0	0	0	(0 0	,	0	0	0 (0	0	0 0	778	-778
ALN Staff	0	234	-234	0	0	0	0	234	-234	0	0	0	0	0	(0 (0	0 0		0	0	0	0	0	0 0	234	-234
Other Education Staff	0	372	-372	0	٥	0	0	372	-372	0	١	ا ا	0	n			n			٥			ก	n		372	-372
Out of County	820	1,062	-242		٥	٥l	820	1,062	-242	0	ا ،	ا ا	0	0	(n			0			0	0	0 820	1,062	-242
External Placements Children	3,000	3,000	0	0	٥	0	ام	1,002 nl	0	3,000	3,000	١	0	n	(n			٥			n	n	0 3,000	3,000	0
External Placements Adult	1,500	1,500	n	0		0	0	0	0	1,500	1,500	"	0	0	(ă l	ا ا		0		ا ا	ام	0	0 1,500	1,500	0
Social Services Staff	1,300	104	-40	0		0	0	0	0	1,300	104	-40	0	0			ă l	م ا		0			ام	0	0 1,300	104	-40
Care Home	100	145	-40 -45	٥	٥	0	٥	0	0	100	104	-40	0	0	(ă l	ا ا]	ار	ĭ '	ر ا	آ ا	0	0 100	145	-40 -45
Other Social Services	0	526	-45 -526	0	١	0	١	٥	0	100	526	-526	0	٥		Ĭ '	1	ٽا "	1	Ĭ	Ĭ '	Ĭ '	Ĭ	Ĭ	100	526	-526
Waste HGV Driver	0	500	-526	0	١	0	0	0	0	_ ^	J20	-326 nl	0	500	-500	ິໄ ດ ′		م ام	J	٥		، ا	ام	0	ار ا	500	-500
	-500	-500	-500	0		0	0	0	0	0			E00	l	-500		۷I	۰ _ا ۰						0	500		-500 0
Homelessness Step Down			E00	U	٥	0	U 0	U	0	0	0		-500 500	-500 1,000			n I	∪ ∪ ∩l ^	[]	٥				0	0 -500	-500 1 000	-500
Highway Repairs	500	1,000	-500	U	٥	0	ا ا	Ü	0	0	0		500		-500			م ا]	0		(0	0 500	1,000	
Other Neighbourhood	100	559	-459	0	0	0	0	0	0	0	0	0	100	559	-459	9 (ol ,		0 مار	.]	ام		١	٥	U	0 100	559	-459
Place	0	377	-377	0	0	0	0	0	0	0	0		0	0	(<u> </u>	37	7 -377	1	U	. (ا (U	U	0	377	-377
Corporate Resources	343	804	-461	0	0	0	0	0	0	0	0	0	0	0	(u (ט פ	0	34	13 80	04 -46:		υĮ	υ	0 343	804	-461
General Fund Housing	46	46	0	0	0	0	0	0	0	0	0	0	46	46	(0	0	'	0	0	0 (•	0	0 46	46	0
Council Tax Reduction Scheme	1,000	500	500	0	0	0	0	0	0	0	0	0	0	0	(0 (0	0 0		0	0 (0 1,000				500	500
	6,872	11,332	-4,460	-101	1,103	-1,204	820	1,668	-848	4,664	5,275	-611	146	1,605	-1,459	9 (0 37	7 -377	34	13 80	-46:	1,000	0 50	50	0 6,872	11,332	-4,460
Capital Financing																1						1			1 .		
Sustainable Communities for Learning	0	0	0	0	0	0	0	0	0	0	0	0	0	0	(0 (0	0 0	ıl	0	0	0 (0	0	0 0	0	0
City Deal	0	0	0	0	0	0	0	0	0	0	0	0	0	0	(0 (0	0 0		0	0 (0 (0	0	0 0	0	0
	0	0	0	0	0	0	0	0	0	0	0	0	0	0	(0 (0	0 0)	0	0 (0 (0	0	0 0	0	0
	29,074	39,905	-10,831	10,348	12,451	-2,103	1,308	2,566	-1,258	13,969	18,395	-4,426	1,625	3,661	-2,036	6 102	2 56	1 -459	17	3 1,12	21 -949	9 1,550	0 1,15	50 40	0 29,074	39,905 -1	10,831

Budget for Consultation 2025/26

Reconciliation of Changes from MTFP Refresh to Current Position.

- 1. Since the MTFP refresh there have been a number of changes to cost pressures, updates to the funding reflected in the Grant Transfer in and overall 3.4% increase in Aggregate External Finance in the Welsh Government Settlement on 10 December 2024.
- 2. These changes are summarised in Table 1 below with a detailed explanation in the subsequent paragraphs.

Table 1 Reconciliation MTFP Refresh to Current Position for Consultation

	MTFP	Provider	Grants	3.4%	Council	Other	Current
	Refresh	NI	In	Settle-	Tax	Adjust-	Position
				ment		ments	
	£000	£000	£000	£000		£000	£000
Funding							
Government Grant	2,095			5,267			7,362
AEF Grant Transfer In for	3,232		-493				2,739
Pensions							
Transfers In net of Council			3,537				3,537
Tax Base Adjustment							
Medr			365				365
Council Tax	4,015				2,782	996	7,793
Council Tax - Single Person					250		250
Discount							
Council Tax Historical						500	500
Arrears							
Fund School Support from	267						267
Reserve							
Use of Smoothing	-1,784						-1,784
Reserves							
Total Funding	7,825	0	3,409	5,267	3,032	1,496	21,029
Spending							
Investment	538					57	595
Demographic	1,546						1,546
Pressure	5,643		46		1,000	183	6,872
Inflationary - Pay	8,955		2,666			-440	11,181
Inflationary	6,442	1,982		450		7	8,881
Capital Financing	92					-92	0
Total Spending Pressures	23,215	1,982	2,712	450	1,000	-285	29,074
Gap	15,390	1,982	-697	-4,817	-2,032	-1,781	8,045
Savings Already Proposed	-1,684					1,684	0
New Savings 2025/26						-7,826	-7,826

School Efficiencies						,1,200	-1,200
Reversal of Savings	1,132					-150	982
Gap	14,838	1,982	-697	-4,817	-2,032	-4,356	0

3. Provider National Insurance Contributions

4. The MTFP Refresh report was published in the weeks after the Chancellor's Budget announcement on 30th October. One of the most significant changes included was the increase in NI costs for employers, both the raising of the threshold and the overall rate in order to fund the increase in public sector expenditure. There was to be protection for public sector bodies from the increase, but it was not 100% clear at that time on the scope of the protection. Many local authorities outsource provision and there was some hope that this would be covered in the protections. However, the £4.7bn for UK and £200M in consequentials for Wales is only intended to cover directly employed staff. This does have an impact on the Council's wholly owned trading company Big Fresh, Council Trading accounts and also the overall pressures faced by the Council's external providers of Social Care, predominantly Adults provision but also Children's. Consequently it has been considered prudent to build in an additional £1.982M of inflationary pressures.

5. Grants In

6. The 2025/26 Settlement has essentially been a two stage settlement with the £1.7Bn of consequentials for Wales spanning 2024/25 and 2025/26. The Vale of Glamorgan has received £6.527M of transfers in of 2024/25 Grant as set out in Table 2 below.

Table 2 – Grant Transfers in

	£000
2024/25 Original AEF	209,781
2024/25 Adjusted AEF	209,530
Performance and Improvement	-40
No One Left Out	524
Homelessness	175
Strategic Coordinator	46
Teachers Pay	820
Teachers Pensions	2,739
NJC Pay	2,106
Fire Pay	38
Fire Pensions	119
2024/25 AEF After Transfers In	216,058
	6,527
	3.12%

7. The funding line in Table 1 only totals £3.409M as the MTFP refresh report had already assumed there would be a transfer in for the Teachers' Pension Fund revaluation which took place in 2023. However, the actual sum award was less than anticipated so a

- £0.493M adjustment has been necessary. Further the funding for Pension in respect of Post 16 provision has been received from Medr.
- 8. It has then been necessary to build in the other, predominantly pay, pressures in the base budget for 2025/26 as these have currently only been one offs through the grant allocation in 20024/25 which were reported to Cabinet on 19th December 2024 in the Qtr2 Revenue Monitoring Supplemental Report. Therefore, £2.66M is built in for teachers and NJC pay and £46K for the Strategic Coordinator post in Housing. There is already adequate provision for the other elements of the additional funding in the existing proposals which gives rise to headroom of £0.659M which eases the overall funding gap.

9. Vale of Glamorgan 2025/25 Settlement of 3.4%

- 10. The MTFP refresh had continued with the forecast of a 1% increase in Welsh Government Grant as assumed in the Financial Strategy in July 2024. There had been an anticipation of an improvement at that time due to the £1.7Bn of consequentials generated from the Chancellor's October Budget but there had been no direction on how it was to be distributed across the broader public sector.
- 11. The 3.3% Settlement is good news albeit less than the average increase of 4.3% across Wales. There is, therefore, a £5.267M improvement in funding but the Settlement did signal a potential additional pressure due to the increase in the Fire SSA which has fed into the Settlement. There has subsequently been notification of consultation on an increase in the Fire Levy of 5.75%, the current budget being £8.311M.

12. Council Tax

- 13. As trailed in the MTFP Refresh report the level of cost pressures experienced by the Council in respect of school deficits, ALN, Social Care demand and cost and Home to School Transport has meant that there is upward pressure on Council Tax. This remains the case despite the positive settlement and this is in part due to the Settlement only addressing Schools and Social Care pressures and having no provision for other core council services or notably the rising cost of the Council Tax Reduction Scheme.
- 14. Within the table Council Tax yield is currently increased by a further 2% rate rise which is in the main to cover Provider NI costs along with an increase in the tax base due to the increased number of Band D equivalent properties in the Vale of Glamorgan and the impact of a review of Single Person Discounts currently in progress. On the cost side it has been necessary to build in growth of £1.000M for Council Tax Reduction Scheme payments which as noted above, are not met in full by the Settlement.

15. Post Settlement Adjustments

16. Work has continued on closing the gap and this has included exploring funding options as well as evaluating pressures and further focus on generating reshaping and savings proposals and this has given rise to a small number of additional adjustments.

- 17. It has been necessary to look again at Council Tax so there is a further increase of £0.996M reflecting a Council Tax increase of 6.9% and £0.500M recovery of historical council tax arrears is also brought in.
- 18. The MTFP Refresh had built in provision for 2025/26 pay awards of 3% but corporately this has been pared back to cover only 75% of the cost. There has been a review of this work and a further £350K is required to cover these costs. Grants in had covered the shortfall on the funding of pay awards in 2024/25 and whilst the funding has been transferred into the base it isn't possible to cover £0.790M of this for non schools staff. In reviewing cost pressures in September, provision was not included for a Satellite Resource Base and the Ty Hafan Resource Base totalling £327K, this is added in and offset by a reduced loss of Out County Income of £80K. The Sustainable Communities for Learning programme has slipped and £92K of financing costs are moved to a later year in the Plan. The existing reported savings of £1.684M are replaced by new reshaping and savings proposals of £7.826M, with a further £1.2M of efficiency savings targeted at schools And finally, one off policy measures in 2024/25 had been revered out but it is felt prudent to proceed with £0.150M of benefit from internally borrowing for the Capital Programme.

Directorate	Service	Description of Saving Proposal	Impact on Residents/ Service Users	Lead Officer	Investment Resource	Equality Impact Assessmen	FTE Impact 2025/26	Saving Category	2025/26 Proposed £000's	2026/27 Proposed £000's			2029/30 Proposed £000's	
Learning and Skills	ALN and Wellbeing	5% cut to Resource Base Budgets	Y	Katy Williams	No	t Required	Y	Tactical	1	6	_	_	-	- 16
	ALN and Wellbeing	Vacant Post Review ALN	Y	Katy Williams	No	Y	Y	Tactical	19	_				196
0		Remove Y Deri respite catering budget , respite provision previously		,										
Learning and Skills	ALN and Wellbeing	stopped	N	Katy Williams	No	N	N	Tactical	1	2	_	-	-	- 12
	ALN and Wellbeing	Remove Early Years Provision Budget	Υ	Katy Williams	No	Υ	Y	Tactical	3	1	-	-	-	- 31
Learning and Skills	ALN and Wellbeing	Review Sensory Team Level of Provision	Υ	Katy Williams	No	Y	Υ	Tactical	1	9	-	-	-	- 19
Learning and Skills	Strategy, Com. Learning and Resour	Remove Non-Maintained Nursery placements residual budget	N	Trevor Baker	No	N	N	Tactical	1	1	-	-	-	- 11
Learning and Skills	Standards and Provision	Central South Consortium reduced contribution	N	Morwen Hudso	n No	N	N	Tactical	1	4	-	-	-	- 14
Learning and Skills	Standards and Provision	Reduction in Out of School Tuition service	Υ	Morwen Hudso	n No	Υ	Y	Tactical	3	0	-	-	-	- 30
Learning and Skills	Standards and Provision	Alternative use of Local Authority Education Grant matchfunding budget	N	Morwen Hudso	n No	N	N	Tactical	18	3	-	-	-	- 183
Total Learning and Skills									51	2	-	-	-	- 512
Social Services	Adults	Telecare Expansion & fee review	Υ	Jason Bennett	No	Υ	N	TOM - Income	2	0	-	-	-	- 20
	Adults	Adult Transport Review	Υ	Jason Bennett	No	Υ	N	Tactical	1	5	-	-	-	- 15
Social Services	Adults	Releasing time to care	Υ	Jason Bennett	Yes	Υ	N	Service Transform	35	0	-	-	-	- 350
	Adults	Complex Cases Review	Υ	Jason Bennett	No	Υ	N	Service Transform	25	0	-	-	-	- 250
Social Services	Adults	Agency Review	N	Jason Bennett	No	N	N	Tactical	1		-	-	-	- 10
Social Services	Adults	Reablement "intake" model of care	Υ	Jason Bennett	No	Y	N	Service Transform	20	0	-	-	-	- 200
		Property payments growth in income (Finance Ref Additional Deferred												
Social Services	Adults	Income)	N	Jason Bennett	No	N	N	Tactical	50	0	-	-	-	- 500
Social Services	Resource Management and Safegua	Debt Recovery	N	lain McMillan	No	N	N	Tactical	20	0	-	-	-	- 200
Social Services	Resource Management and Safegua	Direct Payment Processes	N	Iain McMillan	No	N	N	Tactical	5	0	-	-	-	- 50
Social Services	Resource Management and Safegua	Increase Income	Υ	Iain McMillan	No	N	N	Tactical	7.	5	-	-	-	- 75
Social Services	Resource Management and Safegua	Vacant Post and Unutilised Budget Review	N	lain McMillan	No	N	Y	Tactical	8	1	-	-	-	- 82
Social Services	Resource Management and Safegua	Advocacy contract	N	lain McMillan	No	N	N	Tactical	1	0	-	-	-	- 10
Social Services	Resource Management and Safegua	Non-residential max charge uplift	N	Iain McMillan	No	N	N	Tactical	8	3	-	-	-	- 83
Social Services	Children and Young People	Residential Accommodation for children	N	Rachel Evans	Yes	N	N	Service Transform	79	0 27	5	-	-	- 1,065
	Children and Young People Children and Young People	Unaccompanied Asylum Seeking Children Supported Accommodation Baby in Mind	N N	Rachel Evans	Yes Yes	N N	N N	Service Transform Service Transform	7.		-	-	-	- 75 - 221
	•	Regional projects review	Y	Rachel Evans	No	V	N N	Tactical	7.	1		-	-	- 175
		Children's Transport Review	N	Rachel Evans	No	N N	N N	Tactical	6		-	_		- 65
	Children and Young People	Eliminate funding	N	Rachel Evans	No	N N	N NI	Tactical	25			_		- 250
-	Children and Young People	Agency Review	N	Rachel Evans	No	N N	N	Tactical	13	_	Ω	_		- 214
	<u> </u>	Staffing Review	N	Rachel Evans	No	N	V	Tactical	4		-	_	1	- 48
		Independent Fostering Agency placements for children	N	Rachel Evans	No	N	N N	Service Transform	9		5	_	1	- 135
	<u> </u>	Utilising RIF funding to offset core costs	N	Rachel Evans	No	N	N	Tactical	10		_	_	_	- 104
Total Social Services	emarch and roung reopic	othishig the randing to offset core costs		Rucifer Evalis	140	IV.	, and	ructicui	3,62		2	-	-	- 4,196
Neighbourhood Servic	Neighbourhood Services	Restructure of Neighbourhood Services management	N	Colin Smith	No	N	N	Service Transform	10	0	-	-	-	- 100
		Reduce litter bins by a further 25% (post 25% reduction) and reduce service standards for cleaning and public convenience provision across		Some Grands										
Neighbourhood Servic	Street Cleansing	the Vale	Y	Colin Smith	No	V	V	Service Transform	20		_	_	_	- 200
Neighbourhood Servic	<u> </u>	Reduction of service standards across Resorts	v	Colin Smith	No	V	V	Service Transform	5	_		_		- 50
	-	Alternative delivery model for Parks and Open Spaces - A full service	'			'	1					-		
Neighbourhood Servic		Transformation.	Y	Colin Smith	No	Y	Y	Service Transform	27		-	-	-	- 270
Neighbourhood Servic		Resource reduction (Vehicles and Staffing)	Y	Colin Smith	No	Y	Y	Tactical	10		U	-	-	- 450
Neighbourhood Servic	Winter Maintenance	Review of service routes and resources	Y	Mike Clogg	No	Y	Y	Tactical	1	5	-	-	-	- 15
Neighbourhood Servic	Car Parks	Permanent closure of car park Court Road Multistorey (residual budget)	Υ	Mike Clogg	No	Y	Y	Tactical	3	8	_	_	_	- 38
Neighbourhood Servic		Fleet reduction and efficiency	N N	Kyle Philips	No	Y	Y	Service Transform	5		_	-	-	- 50
	Neighbourhood Services	Fees and Charges Increase to full cost recovery or 3%	Y	Colin Smith	No	Y	Y	Tactical	2		_	-	-	- 25
Neighbourhood Servic		Income - Increase garden waste subscription charges for 2025/26	Y	Colin Smith	No	Y	Y	TOM - Income	14		_	-	-	- 140
Neighbourhood Servic		Income - Increased market share Commercial Waste	N N	Colin Smith	Yes	Y	Y	TOM - Income	5		-	-	-	- 50
Neighbourhood Servic		Car Parking Income Coastal locations	Y	Mike Clogg	No	Y	Y	TOM - Income	32		-	-	-	- 32
Neighbourhood Servic		Income from capital projects	N N	Mike Clogg	No	Y	Y	Tactical	5		_	-	-	- 5
Neighbourhood Servic		Annual income target	N	Mike Clogg	No	Y	Y	Tactical	19		-	-	-	- 19
Neighbourhood Servic		New camera car and increased enforcement opportunities	Y	Kyle Philips	Yes	· v	v	TOM - Income	22		_	_	_	- 22

Neighbourhood Service	Waste Management	Waste Income	N	Colin Smith	No	Υ	Υ	Tactical	400	-	-	_	-	400
<u> </u>	5	Declare all community centres surplus for Community Asset Transfer			-	1								1
Neighbourhood Service	Community Centres	consideration or closure	Υ	Dave Knevett	Yes	Υ	Υ	TOM - Assets	50	-	-	-	-	50
	,	Declare all Lifeguard buildings surplus for Community Asset Transfer												
Neighbourhood Service	Lifeguard Buildings	consideration or closure	Υ	Colin Smith	Yes	Y	Υ	TOM - Assets	10	-	-	_	-	10
Neighbourhood Servic	Concessions	Introduce additional concessions across Neighbourhood Services assets	N	Colin Smith	Yes	Υ	N	TOM - Assets	25	-	-	-	-	25
Neighbourhood Service		Community Asset Transfer of assets (Vale wide)	Υ	Colin Smith	Yes	Υ	N	TOM - Assets	25	-	-	-	-	25
Neighbourhood Service	General Fund Housing	Vacant Post review	N	Mike Ingram	No	N	Υ	Tactical	103	-	-	-	-	103
	General Fund Housing	Reduction in agency staffing budget	N	Mike Ingram	No	N	Υ	Tactical	6	-	-	-	-	6
	General Fund Housing	Reduction in management charges for leased accommodation	Υ	Mike Ingram	Yes	Υ	N	Tactical	50	-	-	-	-	50
Total Neighbourhood									2,492	350		-		2,842
Services														
	Regeneration	Vacant Post review	N	Phil Chappell	No	Y	N	Tactical	63	-	-	-	-	63
Place	Regeneration	Focus on income from business support	N	Phil Chappell	Yes	Y	N	Tactical	15	-	-	-	-	15
	Regeneration	Revisit operating models for BSC & Engine room	N	Phil Chappell	Yes	Y	N	TOM - Other	-	10	-	-	-	10
	Regeneration	Additional Income commercial lease income	N	Phil Chappell	Yes	Y	N	TOM - Other	20	10	-	-	-	30
Place	Sustainable Development	Planning Income target – WG fees increase	Υ	Ian Robinson	No	Y	N	TOM - Income	70	-	-	-	-	70
Place	Sustainable Development	New Planning income opportunities- new products	Υ	lan Robinson	No	Y	N	TOM - Income	20	-	-	-	-	20
Place	Sustainable Development	Fee increases in both Planning and Building Control	Υ	Ian Robinson	No	Y	N	Tactical	10	-	-	-	-	10
Place	Sustainable Development	Public Rights of Way Regionalisation	Υ	Ian Robinson	No	Y	Υ	Service Transform	-	20	-	-	-	20
Place	Sustainable Development	Country park Leisure commercialisation	Υ	Ian Robinson	No	Y	N	TOM - Income	40	-	-	-	-	40
Total Place									238	40	-	-	-	278
Corporate Resources		Digital Services Operating Model Review	N	Nickki Johns	No	Y	Υ	Service Transform	120	0	-	-	-	120
Corporate Resources	Comms and Equalities	Welsh Language Translation: Adopt Amazon Translation Services.	N	Rob Jones	No	Y	N	Digital	100	TBC	-	-	-	100
				James										, '
				Langridge										, '
Corporate Resources	Legal and Democratic	Records Management Unit: Digitise records and relinquish property.	N	Thomas	No	N	N	Digital	0	23	-	-	-	23
														, '
Corporate Resources	Property	Corporate Landlord: Phase One – Direct Employment/ trading accounts.	N	Lorna Cross	No	Y	N	TOM - Assets	85	85	-	-	-	170
Corporate Resources	Property	Eich Lle: Docks Office	N	Lorna Cross	No	Y	N	TOM - Assets	50	TBC	-	-	-	50
		Income: Income from traded DBS services, Service Level Agreements,												, '
Corporate Resources	All Directorate	Payroll SLAs, Fees and Charges and Shared Cost AVCs.	Υ	All	No	Y	N	TOM - Income	80	TBC	-	-	-	80
		C1V and ICT Budget Reduction: General reduction in non pay C1V budgets												, '
Corporate Resources	Digital	and ICT Budgets.	N	Nickki Johns	No	N	N	Tactical	305	0	-	-	-	305
														, '
	Legal and Democratic	Mayor's Office: Further review expenditure with a view to reduction.	N	Vicky Davidson	No	N	N	Tactical	5	14	-	-	-	19
Corporate Resources	All Directorate	Managed Headcount Reduction (currently x5 roles)	Υ	All	No	Y	Y	Tactical	205	10	-	-	-	215
•	Comms and Equalities	Communications Licences: Granicus Module	N	Rob Jones	No	N	N	Tactical	10	TBC	-	-	-	10
Total Corporate									960	132	-	-	-	1,092
Resources and Policy														
Schools		School Efficiencies	Υ						1,200					1,200
Total Savings									9,026	1,094	-	-	-	10,120

Directorate: Place

Service	Comments	2024/25 Current Charge	2025/26 Suggested	2025/26 Proposed New	Increase	Additional Comments
			Increase	Rate		
		£	£	£	<u>%</u>	
Cosmeston						
Launching fee (boats and diving) – scouts, guides and education		4.75	0.00	4.75	0.00	
Launching fee (boats and diving) -fee paying clubs/commercial		9.50	0.00	9.50	0.00	
Annual launching fee - scouts, guides, schools and charitable		480.00	0.00	480.00	0.00	
organisations						
Annual launching fee (fee paying organisations/ commercial)		600.00	0.00	600.00	0.00	
Model boats (per launch)		3.50	0.00	3.50	0.00	
Model boats (per year)		420.00	0.00	420.00	0.00	
Horse riding (individual)		30.00	0.00	30.00	0.00	
Horse riding (commercial)		150.00	0.00	150.00	0.00	
Orienteering (Vale school)		2.15	0.00	2.15	0.00	
Orienteering (non Vale School		3.00	0.00	3.00	0.00	
Orienteering (public)		3.50	0.00	3.50	0.00	
Filming (per hour)	Guide price negotiable depending on special requirements within agreement of Chief Officer plus VAT where required	By Negotiation	0.00	0.00	0.00	
Filming (per day)	Guide price negotiable depending on special requirements within agreement of Chief Officer plus VAT where required	By Negotiation	0.00	0.00	0.00	
Filming (set and clear down days)	Guide price negotiable depending on special requirements within agreement of Chief Officer plus VAT where required	By Negotiation	0.00	0.00	0.00	

Directorate: Place

			2024/25		2025/26		
Service	Comments		Current Charge		Proposed New	Increase	Additional Comments
				Increase	Rate		
			£	£	£	%	
Base unit parking (filming)	Guide price negotiable	Based on area used	By Negotiation	0.00	0.00	0.00	
	depending on special						
	requirements within						
	agreement of Chief						
	Officer plus VAT where						
	required						
Filming bond			550.00	0.00	550.00	0.00	
Commercial photo shoot							
Per hour	Guide price negotiable		By Negotiation	0.00	0.00	0.00	
	depending on special		, ,				
	requirements within						
	agreement of Chief						
	Officer plus VAT where						
	required						
	required						
Per Half day	Guide price negotiable		By Negotiation	0.00	0.00	0.00	
Terrian day	depending on special		by regonation	0.00	0.00	0.00	
	requirements within						
	agreement of Chief						
	_						
	Officer plus VAT where						
	required						
Per full day.	Guide price negotiable		By Negotiation	0.00	0.00	0.00	
	depending on special						
	requirements within						
	agreement of Chief						
	Officer plus VAT where						
	required						
Dedication (tree)			365.00	35.00	390.00	6.95	
Dedication (tree) Dedication (bench)	+	 	1,950.00		2,185.00	6.85 12.05	
Dedication (plaque)		-	370.00		370.00	0.00	
Educational talks/Ranger led visits (Vale Schools)		Min per booking	50.00		50.00	0.00	
Ludeational talks/hanger led visits (vale schools)		Per pupil	2.05		2.05	0.00	
Educational talks/Ranger led visits (non Vale school)		Min per booking	70.00		70.00	0.00	
Educational taiks/ Natiger lea visits (11011 vale scribbil)		Per pupil	2.55		2.55	0.00	
Education talks (non-school)		ι οι ραρίι	52.00		52.00	0.00	
Ranger led walk (adult)			52.00		52.00	0.00	
Ranger led walk (addit)			52.00		52.00	0.00	
Teacher training days			47.00		47.00	0.00	
reaction training days		L	47.00	0.00	47.00	0.00	

Directorate: Place

			2024/25	2025/26	2025/26		
Service	Comments		Current Charge	Suggested	Proposed New	Increase	Additional Comments
SCI VICE	Comments		Current charge	Increase	Rate	merease	Additional comments
			f f	f	f	%	
Hire of new outdoor learning area			109.00	0.00	109.00	0.00	
Hire of new outdoor learning area			175.00	0.00	175.00	0.00	
Wedding event hire.			1,110.00	0.00	1,110.00	0.00	
Trade events/fetes, etc.		Min per day	222.00	8.00	230.00	3.60	
		Per stool	30.00	0.00	30.00	0.00	
Hire of Forest Schools woodland area (commercial)			85.75	0.00	85.75	0.00	
Event - country park use (commercial)		Min per day	325.00	0.00	325.00	0.00	
		Per participant	2.75	0.00	2.75	0.00	
Event - Lake (commercial)		Min per day	325.00	0.00	325.00	0.00	
		Per participant	2.75	0.00	2.75	0.00	
Commercial educational activities		Min per day	83.25	0.00	83.25	0.00	
		Per child	3.50	0.00	3.50	0.00	
Commercial `Pop up` events		From	240.00	0.00	240.00	0.00	
		То	475.00	0.00	475.00	0.00	
Car Parking (1) Fees –	Season 1	0-1HRS	1.00	0.00	1.00	0.00	
	9am – 10pm.	0-2HRS	2.00	0.00	2.00	0.00	
		0-3HRS	4.00	0.00	4.00	0.00	
		0-4HRS	4.00	0.00	4.00	0.00	
		All Day	5.00	0.00	5.00	0.00	
		Bus/Coach (All Day)	32.00	0.00	32.00	0.00	
Car Parking (1) Fees – camper vans		Overnight	15.00	0.00	15.00	0.00	
Car parking (1) fees – Parking permit		6 Month	35.00	5.00	40.00	14.29	
		12 Month	55.00	5.00	60.00	9.09	
Porthkerry							
Horse riding (individual)			30.00	1.00	31.00	3.33	
Horse riding (commercial)			160.00				
Orienteering (Vale school)			2.15		2.15	0.00	
Orienteering (non Vale School			3.00		3.00		
Orienteering (public)			3.50		3.50	0.00	
Filming (per hour)	Guide price negotiable		By Negotiation	0.00	0.00	0.00	
	depending on special						
	requirements within						
	agreement of Chief						
	Officer plus VAT where						
	required						

Directorate: Place

Service (nonder)	Comments		2024/25 Current Charge	2025/26 Suggested Increase £	2025/26 Proposed New Rate	%	Additional Comments
Filming (per day)	Guide price negotiable depending on special requirements within agreement of Chief Officer plus VAT where required		By Negotiation	0.00	0.00	0.00	
Filming (set and clear down days)	Guide price negotiable depending on special requirements within agreement of Chief Officer plus VAT where required		By Negotiation	0.00	0.00	0.00	
Base unit parking (filming)	Guide price negotiable depending on special requirements within agreement of Chief Officer plus VAT where required	Based on area used	By Negotiation	0.00	0.00	0.00	
Filming bond			550.00	0.00	550.00	0.00	
per hour	Guide price negotiable depending on special requirements within agreement of Chief Officer plus VAT where required		By Negotiation	0.00	0.00	0.00	
per Half day	Guide price negotiable depending on special requirements within agreement of Chief Officer plus VAT where required		By Negotiation	0.00	0.00	0.00	

Directorate: Place

		1	2024/25	2027/25	2027/25		
			2024/25	2025/26			
Service	Comments		Current Charge			Increase	Additional Comments
				Increase	Rate		
6.11.1			£	£	£	<u>%</u>	
per full day.	Guide price negotiable		By Negotiation	0.00	0.00	0.00	
	depending on special						
	requirements within						
	agreement of Chief						
	Officer plus VAT where						
	required						
Dedication (tree)			365.00	25.00	390.00	6.85	
Dedication (bench)			1,950.00	235.00	2,185.00	12.05	
Dedication (plaque)			370.00	0.00	370.00	0.00	
Educational talks/Ranger led visits (Vale Schools)		Min per booking	50.00	0.00	50.00	0.00	
		Per pupil	2.05	0.00	2.05	0.00	
Educational talks/Ranger led visits (non Vale school)		Min per booking	70.00	0.00	70.00	0.00	
		Per pupil	2.55	0.00	2.55	0.00	
Education talks (non school)			52.00	0.00	52.00	0.00	
Ranger led walk (adult)			52.00	0.00	52.00	0.00	
Ranger led walk (child)			52.00	0.00	52.00	0.00	
Teacher training days			47.00	0.00	47.00	0.00	
Trade events/fetes, etc.		Min per day	222.00	8.00	230.00	3.60	
. ,		Per stool	30.00	0.00	30.00	0.00	
Lodge hire per hour (commercial)			52.00	-7.00	45.00	-13.46	
Lodge hire per half day (commercial)			108.00	-13.00	95.00	-12.04	
Lodge hire per full day (commercial)			172.00	-12.00	160.00	-6.98	
Lodge hire cleaning bond			27.50	0.00	27.50	0.00	
Lodge hire (6pm – 11pm only)			368.50	6.50	375.00	1.76	
Lodge hire bond for evening use			110.00			0.00	
Commercial educational activities		Min per day	83.25			0.00	
Commercial educational activities		Per child	3.50			0.00	
Hire of Forest Schools woodland area (commercial / educational)		rei cilliu	85.75	0.00	85.75	0.00	
Three of Porest Schools woodiand area (commercial) educational)			85./5	0.00	65.75	0.00	
Event use of part of meadow (day time 9am – 5pm)	Per day	From	235.00	0.00	235.00	0.00	
	Per day	То	475.00	0.00	475.00	0.00	
	25% of ticket	From	118.00			0.00	
	receipts per day						
	25% of ticket	То	235.00	0.00	235.00	0.00	
	receipts per day						
Event use of part of meadow (evening 6pm – 11pm)	Per day	From	235.00	0.00	235.00	0.00	
	Per day	То	475.00		475.00	0.00	
	25% of ticket	From	107.00		107.00	0.00	
	receipts per day			5.00	207.00	2.00	
	I cocipis per day	I	I				<u> </u>

Directorate: Place

			2024/27	2027/26	2027/25		
			2024/25	2025/26	2025/26		
Service	Comments		Current Charge	Suggested	Proposed New	Increase	Additional Comments
				Increase	Rate		
			£	£	£	<u> </u>	
	25% of ticket	То	215.00	0.00	215.00	0.00	
	receipts per day						
Commercial `Pop up` events	Per day	From	240.00	0.00	240.00	0.00	
	Per day	То	475.00	0.00	475.00	0.00	
Event use of meadow cleaning bond.			235.00	0.00	235.00	0.00	
Nightingale Cottage meeting room hire 9am – 5pm	Full Day		95.00	-20.00	75.00	-21.05	
Nightingale Cottage meeting room hire	Half Day		65.00	-15.00	50.00	-23.08	
Cottage meeting room hire.			30.00	0.00	30.00	0.00	
Hire of Lodge for wedding blessings (weekday)	Max of 3 hours		450.00	0.00	450.00	0.00	
Hire of Lodge for wedding blessings (weekday)	max of 1 hour		200.00	0.00	200.00	0.00	
Hire of Lodge for wedding blessings (weekend)	max of 3 hours		525.00	0.00	525.00	0.00	
Hire of Lodge for wedding blessings (weekend)	max of 1 hour		225.00	0.00	225.00	0.00	
Hire of Lodge - cleaning bond			50.00	0.00	50.00	0.00	
Wedding event hire.			1,110.00	0.00	1,110.00	0.00	
Car Parking (1) Fees –	Season 1	0-1 hours	1.00	0.00	1.00	0.00	
		0-2 hours	2.00	0.00	2.00	0.00	
		0-3 hours	4.00	0.00	4.00	0.00	
		0-4 hours	4.00	0.00	4.00	0.00	
		All Day	5.00	0.00	5.00	0.00	
		Bus/Coach (All Day	32.00	0.00	32.00	0.00	
Car parking (1) fees – Parking permit		6 Month	35.00	5.00	40.00	14.29	
		12 Month	55.00	5.00	60.00	9.09	
Car Parking (1) fees – Disabled Persons with Blue Badges			33.00	0.00	00.00	5.00	
Jan Farming (2) received the control of the control							
Heritage Coast							
Educational talks / visits (vale school)	Min per booking		50.00	0.00	50.00	0.00	
Table (table solitor)	Per pupil		2.05	0.00	2.05		
Educational talks / visits (non vale school)	Min per booking		65.00	0.00	65.00	0.00	
Educational tanks / Visits (non-vale sensor)	Per pupil		2.55	0.00	2.55		
Car Parking Fees	Weekends/low season	All Day	3.00	2.00	5.00	66.67	
cut tutking rees	only.	7 iii buy	3.00	2.00	3.00	00.07	
Events/fetes, etc. within the TOURISM LOCATION.	Min per day	 	230.00	0.00	230.00	0.00	
Events/retes, etc. within the rookisivi Location.	Per stool		30.00	0.00	30.00	0.00	
Commercial `Pop up` events within the TOURISM LOCATION	From		230.00	0.00	230.00	0.00	
Commercial Fop up events within the Fookisivi Location			460.00	0.00	460.00	0.00	
Large Meeting room hire	То	Half Day	63.00	-3.00	60.00	-4.76	
Large Meeting 100111 tille		Full Day	89.00	-3.00 -9.00	80.00	-4.76 -10.11	
Small mosting room							
Small meeting room		Half Day	30.00	0.00	30.00	0.00	
Departure (advist)		Full Day	50.00	0.00	50.00	0.00	
Ranger led walks (adult)		<u> </u>	55.00	0.00	55.00	0.00	
Ranger led walks (child)			55.00	0.00	55.00	0.00	
Ranger led walks (educational talks / non school)			55.00	0.00	55.00	0.00	

Directorate: Place

		2024/25	2025/26	2025/26		
		2024/25	2025/26	2025/26		
Service	Comments	Current Charge	Suggested	Proposed New	Increase	Additional Comments
			Increase	Rate		
		£	£	£	%	
Teacher training days		45.00	0.00	45.00	0.00	
Orienteering (Vale school)		1.95	0.00	1.95	0.00	
Orienteering (non Vale School		2.70	0.00	2.70	0.00	
Orienteering (public)		3.15	0.00	3.15	0.00	
Cosmeston Medieval Village						
Filming (per hour)	Guide price negotiable	By Negotiation	0.00	0.00	0.00	
	depending on special					
	requirements within					
	agreement of Chief					
	Officer plus VAT where					
	required					
Filming (per day)	Guide price negotiable	By Negotiation	0.00	0.00	0.00	
	depending on special					
	requirements within					
	agreement of Chief					
	Officer plus VAT where					
	required					
Filming (set and clear down days)	Guide price negotiable	By Negotiation	0.00	0.00	0.00	
	depending on special					
	requirements within					
	agreement of Chief					
	Officer plus VAT where					
	required					
Filming bond		600.00	0.00	600.00	0.00	
Commercial photo shoot						
Per hour	Guide price negotiable	By Negotiation	0.00	0.00	0.00	
	depending on special					
	requirements within					
	agreement of Chief					
	Officer plus VAT where					
	required					
Per half day	Guide price negotiable	By Negotiation	0.00	0.00	0.00	
	depending on special					
	requirements within					
	agreement of Chief					
	Officer plus VAT where					
	required					

Directorate: Place

				. 1			
			2024/25	2025/26	2025/26		
Service	Comments		Current Charge	Suggested	Proposed New	Increase	Additional Comments
				Increase	Rate		
			£	£	£	%	
Per full day.	Guide price negotiable		By Negotiation	0.00	0.00	0.00	
	depending on special						
	requirements within						
	agreement of Chief						
	Officer plus VAT where						
	required						
	required						
Hire of Village for event (per day, per weekend day or bank holiday	Per day	From	700.00	0.00	700.00	0.00	
or per weekend/two days over bank holiday)	i ci day		700.00	0.00	700.00	0.00	
or per weekena, the days over same nonday,	Per day	То	1,200.00	0.00	1,200.00	0.00	
	25% of ticket	From	240.00	0.00	240.00	0.00	
	receipts per day			0.00	2 10.30	0.00	
	25% of ticket	То	500.00	0.00	500.00	0.00	
	receipts per day		300.00	0.00	300.00	0.00	
			550.00	0.00	550.00	0.00	
	Hiring Bond (Covering		550.00	0.00	550.00	0.00	
	cleaning, damage etc.)						
Hire of event field only (per day, per weekend day, per	Per day	From	235.00	0.00	235.00	0.00	
weekend/two days over bank holiday)	, i						
	Per day	То	470.00	0.00	470.00	0.00	
	25% of ticket	From	120.00	0.00	120.00	0.00	
	receipts per day	1		0.00		0.00	
	25% of ticket	То	250.00	0.00	250.00	0.00	
	receipts per day			0.00	250.00	0.00	
	Hiring Bond (Covering		220.00	0.00	220.00	0.00	
	cleaning, damage etc.)		220.00	0.00	220.00	0.00	
	cleaning, damage etc.)						
Trade events/fetes, etc	Min per day		230.00	0.00	230.00	0.00	
	Per stool		30.00		30.00	0.00	
Hire of Village for – Live Action Roll Play activities		January to March &	1,380.00	0.00	1,380.00	0.00	
	Per 5 day week	October to December			_,		
	Per weekend	October to December	925.00	0.00	925.00	0.00	
	Per 5 day week	April – June	1,620.00	0.00	1,620.00	0.00	
		p.p.n. June	1,400.00	0.00	1,400.00	0.00	
			1,400.00	0.00	1,400.00	0.00	
	Per weekend						
	Per 5 day week	July – September	1,750.00	0.00	1,750.00	0.00	
	Per weekend	, , , , , , , ,	1,750.00	0.00	1,750.00	0.00	
	1. 5	1	2,7.00.00	3.50	2,7 00.00	0.00	

Directorate: Place

		2024/25	2025/26	2025/26		
Comments		Current Charge	Suggested		Increase	Additional Comments
			Increase	Rate		
		£	£	£	%	
Hiring Bond (Covering		550.00	0.00	550.00	0.00	
cleaning, damage etc.)						
			60.00	570.00	11.76	
		190.00	20.00	210.00	10.53	
	From	6,000.00	0.00	6,000.00	0.00	
	То	7,500.00	0.00	7,500.00	0.00	
		1,400.00	100.00	1,500.00	7.14	
Up to 1 hour meeting	Total Fee	130.00	0.00	130.00	0.00	
with case officer via						
telephone or virtual						
meeting. A written						
response outlining the						
discussion, areas of						
consideration including						
planning history, policies						
and guidances and an						
initial officer assessment						
of the acceptability of						
the proposal.						
	On-site or Office	60.00	0.00	60.00	0.00	
	Meeting (additional fee)					
	Additional meeting and	65.00	0.00	65.00	0.00	
	written advice in					
	connection with the					
	same scheme					
		25.00	0.00	25.00	0.00	
	Statutory Service					
, ,	'					
	Hiring Bond (Covering cleaning, damage etc.) Up to 1 hour meeting with case officer via telephone or virtual meeting. A written response outlining the discussion, areas of consideration including planning history, policies and guidances and an initial officer assessment of the acceptability of the proposal. Desktop Appraisal with	Hiring Bond (Covering cleaning, damage etc.) From From To Up to 1 hour meeting with case officer via telephone or virtual meeting. A written response outlining the discussion, areas of consideration including planning history, policies and guidances and an initial officer assessment of the acceptability of the proposal. On-site or Office Meeting (additional fee) Additional meeting and written advice in connection with the same scheme Desktop Appraisal with Welsh Government -	Hiring Bond (Covering cleaning, damage etc.) 550.00 550.00 510.00 190.00 From 6,000.00 To 7,500.00 1,400.00 Up to 1 hour meeting with case officer via telephone or virtual meeting. A written response outlining the discussion, areas of consideration including planning history, policies and guidances and an initial officer assessment of the acceptability of the proposal. On-site or Office Meeting (additional fee) Additional meeting and written advice in connection with the same scheme Desktop Appraisal with Welsh Government - 25.00	Hiring Bond (Covering cleaning, damage etc.) Signature Signat	### Rate ### ### #### #######################	Hiring Bond (Covering cleaning, damage etc.) 550.00 0.00 550.00 0.00

Directorate: Place

			2024/25	2025/26	2025/26		
Service	Comments		Current Charge	Suggested	Proposed New	Increase	Additional Comments
				Increase	Rate		
			£	£	£	%	
Single dwelling (including conversions to a single residential use)	Up to 1 hour meeting	Total Fee	270.00	0.00	270.00	0.00	
	with case officer via						
	telephone or virtual						
	meeting. A written						
	_						
	response outlining the						
	discussion, areas of						
	consideration including						
	planning history, policies						
	and guidances and an						
	initial officer assessment						
	of the acceptability of						
	the proposal.						
		On-site or Office	100.00	0.00	100.00	0.00	
		Meeting (additional fee)	100.00	0.00	100.00	0.00	
		INTEGRING (additional ree)					
		Additional manating and	125.00	0.00	125.00	0.00	
		Additional meeting and	135.00	0.00	135.00	0.00	
		written advice in					
		connection with the					
		same scheme					
	Desktop Appraisal with	Welsh Government -	250.00	0.00	250.00	0.00	
	Letter Response only	Statutory Service					
Minor Development							
2-9 residential units or where residential site is below 0.5ha. Non	Up to 1 hour meeting	Total Fee	400.00	0.00	400.00	0.00	
residential, change of use or mixed use where the gross floor space	with case officer via						
is less than 1000 square metres or the site area is less than 0.5ha.	telephone or virtual						
	meeting. A written						
	response outlining the						
	discussion, areas of						
	consideration including						
	planning history, policies						
	and guidances and an						
	initial officer assessment						
	of the acceptability of						
	the proposal.						
		On-site or Office	100.00	0.00	100.00	0.00	
		l	100.00	0.00	100.00	0.00	
		Meeting (additional fee)					

Directorate: Place

Service	Comments		2024/25 Current Charge £		2025/26 Proposed New Rate £	Increase	Additional Comments
		Additional meeting and written advice in connection with the same scheme	200.00	0.00	200.00	0.00	
	1 ' ''	Welsh Government - Statutory Service	250.00	0.00	250.00	0.00	
Major Development							
0.5ha but less than 1.0 ha. Non residential, change of use or mixed use where gross floor space is more than 1000 square metres but less than 2000 square metres or the site area is more than 0.5ha but less than 1.0 ha.			1,300.00	0.00	1,300.00	0.00	
		On-site or Office Meeting (additional fee)	200.00	0.00	200.00	0.00	
		Additional meeting and written advice in connection with the same scheme	650.00	0.00	650.00	0.00	
	1 ' ''	Welsh Government - Statutory Service	600.00	0.00	600.00	0.00	
Large Major Development							

Directorate: Place

			2024/25	2027/25	2027/26		
			2024/25		2025/26		
Service	Comments		Current Charge	Suggested	Proposed New	Increase	Additional Comments
				Increase	Rate		
			£	£	£	%	
25 or more residential units or where residential site is more than	Up to 2 hour meeting	Total Fee	1,700.00	0.00	1,700.00	0.00	
1ha. Non residential, change of use or	with case officer and						
mixed use where gross floor space is more than 2000 square metres	•						
or site area is more than 1.0ha.	telephone or virtual						
	meeting. A written						
	response outlining the						
	discussion, areas of						
	consideration including						
	planning history, policies						
	and guidances and an						
	initial officer assessment						
	of the acceptability of						
	the proposal.						
		On-site or Office	300.00	0.00	300.00	0.00	
		Meeting (additional fee)					
		Additional meeting and	850.00	0.00	850.00	0.00	
		written advice in					
		connection with the					
		same scheme					
	Desktop Appraisal with	Welsh Government -	1,000.00	0.00	1,000.00	0.00	
	Letter Response only	Statutory Service					
Listed Building Advice (Householder Schemes)	Up to 1 hour site	Total Fee Including site	190.00	0.00	190.00	0.00	
	meeting with Heritage	visit					
	Officer. Scope of						
	information required to						
	support application. A						
	written response						
	outlining the discussion,						
	areas of consideration						
	including planning						
	history, policies and						
	guidance and an initial						
	officer assessment of the						
	proposal.						
	•						

Directorate: Place

			2024/25	2025/26	2025/26		
Service	Comments		Current Charge	Suggested	Proposed New	Increase	Additional Comments
			£	Increase	Rate	%	
		Additional meeting and	95.00	0.00	95.00	0.00	
		written advice in					
		connection with the					
		same scheme					
Listed Building Advice (Single dwellings and minor development)	Up to 2 hour site	Total Fee Including site	370.00	0.00	370.00	0.00	
	meeting with Heritage	visit					
	Officer. Scope of						
	information required to						
	support application. A						
	written response						
	outlining the discussion,						
	areas of consideration						
	including planning						
	history, policies and						
	guidance and an initial						
	officer assessment of the						
	proposal.						
		Additional meeting and	185.00	0.00	185.00	0.00	
		written advice in					
		connection with the					
		same scheme					
Listed Building Advice (Major and Large Major Development)	Up to 2 hour site	Total Fee Including site	1,000.00	0.00	1,000.00	0.00	
	meeting with Heritage	visit					
	Officer. Scope of						
	information required to						
	support application. A						
	written response						
	outlining the discussion,						
	areas of consideration						
	including planning						
	history, policies and						
	guidance and an initial						
	officer assessment of the						
	proposal.						
<u> </u>							

Directorate: Place

Service	Comments		2024/25 Current Charge £		2025/26 Proposed New Rate £	Increase	Additional Comments
		Additional meeting and written advice in connection with the same scheme	500.00	0.00	500.00	0.00	
Advertisement Consent Advice	Up to 1 hour meeting with case officer via telephone or virtual meeting. A written response outlining the discussion, areas of consideration including planning history, policies and guidance and an initial officer assessment of the acceptability the proposal.		130.00	0.00	130.00	0.00	
		On-site or Office Meeting (additional fee)	30.00	0.00	30.00	0.00	
		Additional meeting and written advice in connection with the same scheme	65.00	0.00	65.00	0.00	
Additional Development Management Services		_	_		_		
Duty Planner Surgery		Free	Free		Free	2.22	
Pre-Submission Validation Check		Householder	50.00	0.00	50.00	0.00	
Full Planning Soarch		Other Developments	100.00	0.00	100.00	0.00	
Full Planning Search Confirmation of Compliance with Section 106 Agreement			125.00 150.00	0.00	125.00 150.00	0.00	
		Per hour	62.25	0.00			
Planning Site Specific Research Other Enquiries		Price on enquiry	Price on enquiry	0.00	62.25 Price on enquiry	0.00	
Planning Performance Agreement			Price on enquiry				
rianning renormance Agreement]	Price on enquiry	Price on enquiry		Price on enquiry		

Appendix D(ii) Fees and Charges
Directorate: Social Services

			2024/25	2027/26	2027/26		
Service	Comments		2024/25 Current Charge		Proposed New	Increase	Additional Comments
Internal Day Services Service Charges and partner contributions			_	_	_	,,	
Client Group:							
Older People	Per day		234.45	23.45	257.90	10.00	
Physical Disability	Per day		145.62	14.50	160.12	9.96	
Learning Disability	Per day		313.92	31.40	345.32	10.00	
Learning Disability	i ci day		313.32	31.40	343.32	10.00	
Telecare Service Charges							
Clients may be eligible for the monitoring cost to be funded by							
Supporting People Grant. The grant allocation has not increased for							
serveral years. A fee increase will impact on the grant that is							
available to support monitoring costs.							
VCAS Monitoring	(For Existing Customers only. New customers refer to Telecare pricing below)	Per Week	1.39	0.04	1.43	2.88	
VCAS Rental	(For Existing Customers only. Price increase covers additional Falls service now provided to Customers. New customers refer to Telecare pricing below)	Per Week	3.73	0.11	3.84	2.95	
Tele V Monitoring	(For Existing Customers only. New customers refer to Telecare pricing below)	Per Week	1.47	0.04	1.51	2.72	
Tele V Rental	(For Existing Customers only. Price increase covers additional Falls	Per Week	5.76	0.17	5.93	2.95	
Tele V Installation	(For Existing Customers only. New customers refer to Telecare pricing below)		n/a	n/a	n/a	n/a	See Telecare Installation
Tele V+ Monitoring	(For Existing Customers only. New customers refer to Telecare pricing below)	Per Week	1.39	0.04	1.43	2.88	

Appendix D(ii) Fees and Charges
Directorate: Social Services

Service	Comments		2024/25 Current Charge	2025/26 Suggested Increase	Proposed New	Increase	Additional Comments
Tele V+ Rental	(For Existing Customers	Per Week	8.32	0.25	8.57	3.00	
	only. Price increase						
Telecare monitoring		Per week	1.39	0.04	1.43	2.88	
Telecare Essential Smart		Per week	5.76	0.17	5.93	2.95	
Telecare Bronze Smart		Per week	6.51	0.20	6.71	3.07	
Telecare Silver Smart		Per week	7.68	0.23	7.91	2.99	
Telecare Gold Smart		Per week	8.32	0.25	8.57	3.00	
Telecare Installation		One off	Free of charge		Free of charge		
Property cases (including Deferred Payment Scheme):							
Initial Fee for admin and legal costs		One off	200.00	6.00	206.00	3.00	
Desktop property valuation		One off	175.00	5.00	180.00	2.86	
Detailed property valuation standard (where required)		One off	400.00	15.00	415.00	3.75	
Detailed property valuation enhanced (where required)		One off			By negotiation		New Charge
Administrative charge		Annually	150.00	0.00	150.00	0.00	No increase as first charge April 2025
St Michaels Gardens Charges:							
Service Charge			161.53	17.38	178.91	10.76	

Service	Comments		2024/25 Current Charge	2025/26 Suggested Increase	2025/26 Proposed New Rate	Increase	Additional Comments
			£	£	£	%	
Penarth Pier Pavillion							
Classroom Hire 9am to 5pm	Corporate/ private	Weekend Supplement 25%	195.00	10.00	205.00	5.13	plus VAT if catering booked
	Community/ charity	Weekend Supplement 25%	30.00	5.00	35.00	16.67	per hour
Classroom Hire 6pm to 10pm	Corporate/ private	Weekend Supplement 25%	250.00	15.00	265.00	6.00	plus VAT if catering booked
	Community/ charity	Weekend Supplement 25%	40.00	5.00	45.00	12.50	per hour
Cinema Hire - Daytime for 3 hours	Corporate/ private	Weekend Supplement 25%	175.00	10.00	185.00		plus VAT - projectionist + film license fees apply
	Community/ charity	Weekend Supplement 25%	55.00	5.00	60.00	9.09	per hour
Cinema Hire -Evening let (e.g., 6pm to 9pm)	Corporate/ private	Weekend Supplement 25%	375.00	20.00	395.00	5.33	plus VAT + projectionist + film license fees
	Community/ charity	Weekend Supplement 25%	70.00	5.00	75.00	7.14	per hour
Room 617 Hire 9am to 5pm	Corporate/ private	Weekend Supplement	295.00	15.00	310.00	5.08	plus VAT if catering booked
noom of the same to spin		25%	255.00	13.00	310.00		
	Community/ charity	Weekend Supplement 25%	35.00	5.00	40.00	14.29	per hour
Room 617 6pm to 10pm	Corporate/ private	Weekend Supplement 25%	395.00	20.00	415.00	5.06	plus VAT if catering booked
	Community/ charity	Weekend Supplement 25%	50.00	5.00	55.00	10.00	per hour
Gallery Hire 9am to 5pm	Corporate/ private	Weekend Supplement 25%	475.00	25.00	500.00	5.26	plus VAT if catering booked
	Community/ charity	Weekend Supplement 25%	65.00	5.00	70.00	7.69	per hour
Gallery 6pm to 10pm	Corporate/ private	Weekend Supplement 25%	545.00	30.00	575.00	5.50	plus VAT / security rates may apply
	Community/ charity	Weekend Supplement 25%	80.00	5.00	85.00	6.25	per hour / security rates may apply
Concessions		20% concession will be given to 3rd sector/charitable groups					

			2024/25 2025/26 20			2025/26		
Service	Comments		Current Charge			Increase	Additional Comments	
			c	Increase	Rate	0/		
Commissions		25% commission will be	<u> </u>	£	Ĺ	70		
		charged on all sales						
		made during art						
		exhibitions.						
Penarth Pier Pavilion Wedding Venue Hire - TO NOTE BANK Holiday	,							
Monday - Weekend Rates Apply								
Monday – Thursday	May – October (high	Ceremony only (room	575.00	75.00	650.00	13.04	Rates include VAT	
	season)	617 or Gallery – based						
		on 4 hour let)						
Monday – Thursday	May – October (high	Wedding breakfast	1,950.00	200.00	2,150.00	10.26	Rates include VAT; access from mid-	
	season)	and/or evening party					day for set up + evening security	
		only						
Monday – Thursday	March – April (mid-	Ceremony only (room	495.00	55.00	550.00	11.11	Rates include VAT	
	season)	617 or Gallery – based						
		on 4 hour let)						
Monday – Thursday	March – April (mid-	Wedding breakfast	1,750.00	175.00	1,925.00		Rates include VAT; access from mid-	
	season)	and/or evening party					day for set up + evening security	
NA It It	No color files	only	450.00	45.00	405.00	40.00	Detected de MAT	
Monday – Thursday	November – February	Ceremony only (room	450.00	45.00	495.00	10.00	Rates include VAT	
	(low season)	617 or Gallery – based						
Monday – Thursday	November – February	on 4 hour let) Wedding breakfast	1,650.00	150.00	1,800.00	0.00	Rates include VAT; access from mid-	
Intolliday – Illursday		and/or evening party	1,030.00	150.00	1,800.00	9.09	day for set up + evening security	
	(low season)	only					day for set up + evering security	
Friday -Sunday	May – October (high	Ceremony hire fee	795.00	100.00	895.00	12.50	Rates include VAT; access from mid-	
Triday Sanday	season)	lecternony fine fee	755.00	100.00	033.00		day for set up	
Friday -Sunday	May – October (high	Venue hire - wedding	2,750.00	275.00	3,025.00		Rates include VAT; access from mid-	
	season)	breakfast and/or evening	•		ŕ		day for set up + evening security	
	,	party (midnight finish,						
		11:30pm bar close)						
Friday -Sunday	March – April (mid-	Ceremony hire fee	695.00	30.00	725.00	4.32	Rates include VAT	
	season)							
Friday -Sunday	March – April (mid-	Venue hire - wedding	2,145.00	230.00	2,375.00	10.72	Rates include VAT; access from mid-	
	season)	breakfast and/or evening					day for set up + evening security	
		party (midnight finish,						
		11:30pm bar close)						
Friday -Sunday	November – February	Ceremony hire fee	695.00	80.00	775.00	11.51	Rates include VAT	
	(low season)							

			2024/25	2025/26	2025/26		
Service	Comments		Current Charge		Proposed New	Increase	Additional Comments
				Increase	Rate		
			£	£	£	%	
Friday -Sunday	November – February	Venue hire - wedding	1,925.00	325.00	2,250.00	16.88	Rates include VAT; access from mid-
	(low season)	breakfast and/or evening			ŕ		day for set up + evening security
	l' '	party (midnight finish,					, , ,
		11:30pm bar close)					
Libraries							
Overdue Fines	Books	Per Week	0.60	0.05	0.65	8.33	
Overdue Fines	Talking Books	Per Week	0.60	0.05	0.65	8.33	
Overdue Fines	DVDs	Per Week	0.60	0.05	0.65	8.33	
Loan Charges	Talking Books	For Three Weeks	1.80	0.20	2.00	11.11	
Lost and Damaged Items	Library Card		2.00	1.00	3.00	50.00	
Photocopying/Printing	A4 Black and White	a sheet	0.20	0.00	0.20	0.00	
	A3 Black and White	a sheet	0.30	0.00	0.30	0.00	
	A4 Colour	a sheet	0.40	0.00	0.40	0.00	
	A3 Colour	a sheet	0.50	0.00	0.50	0.00	
Laminating	A4	a sheet	1.50	0.10	1.60	6.67	
	A3	a sheet	2.00	0.10	2.10	5.00	
Advertising - Physical & Digital Screens							,
Physical - Commercial - Per branch		per month	15.00	1.00	16.00	6.67	
Ad - Digital - Commercial - Per branch		per month	25.00	0.00	25.00	0.00	NEW CHARGE for 2025/26
Room Bookings							
Barry library Philip John Room		Per Hour	20.00	1.00	21.00	5.00	
		Per Day	80.00	5.00	85.00	6.25	
Barry library Community room		Per Hour	15.00	1.00	16.00	6.67	
		Per Day	70.00		75.00	7.14	
Barry Library Board Room		Per Hour	20.00	1.00	21.00	5.00	
		Per Day	120.00	5.00	125.00	4.17	
Barry Library ICT suite		Half Day	40.00	2.00	42.00	5.00	
Cowbridge Library ICT Suite		Half Day	20.00	1.00	21.00	5.00	
Barry – Makerspace		Per Hour	20.00	2.00	22.00	10.00	
		Half Day	40.00	4.00	44.00	10.00	
Penarth - Makerspace		Per Hour	20.00	2.00	22.00	10.00	
Adult and Community Learning							
Full Fee No Concessions		10 week course	135.00	11.00	146.00	8.15	
Fitness Classes No Concessions		10 week 1.5 hour course	102.00	8.00	110.00	7.84	
One Day Courses		Per Day	46.00	4.00	50.00	8.70	

			2024/25	2025/26	2025/26		
Service	Comments		Current Charge	Suggested	Proposed New		Additional Comments
				Increase	Rate		
			£	£	£	%	
Registrars							
Marriage and civil partnership ceremonies							
De-commissioned rooms	Dunraven room (up to	Monday to Thursday	190.00	10.00	200.00	5.26	Approved via delegated powers
	75 guests)						
	Dunraven room (up to	Friday	240.00	10.00	250.00	4.17	Approved via delegated powers
	75 guests)						
	Dunraven room (up to	Saturday	240.00	10.00	250.00	4.17	Approved via delegated powers
	75 guests)						
	Enhanced Southerndown	Monday to Thursday	160.00	10.00	170.00	6.25	Approved via delegated powers
	room – committee room						
	3 (20 guests)						
	Enhanced Southerndown	Friday	160.00	10.00	170.00	6.25	Approved via delegated powers
	room – committee room						
	3 (20 guests)						
	Enhanced Southerndown	Saturday	160.00	10.00	170.00	6.25	Approved via delegated powers
	room – committee room						
	3 (20 guests)						
Additional services	Non-alcoholic first toast		11.00	1.00	12.00	9.09	
Additional Services	(1 bottle and 6 glasses)		11.00	1.00	12.00	5.05	
	(1 bottle and 6 glasses)						
	Biodegradable confetti		3.00	0.00	3.00	0.00	
	(1 cone)						
	Biodegradable confetti		11.00	0.00	11.00	0.00	
	(5 cone)						
Approved Premises	Monday to Thursday		540.00	40.00	580.00		Approved via delegated powers
	Friday		540.00	40.00	580.00		Approved via delegated powers
	Saturday		540.00	40.00	580.00		Approved via delegated powers
	Sunday & Bank Holiday		540.00	40.00	580.00	7.41	Approved via delegated powers
Pre-ceremony consultation (45-minute meeting)	During office hours		43.00	2.00	45.00	4.65	
The determining constitution (15 minute meeting)	After 4:30pm Monday-		64.00	1.00	65.00	1.56	
	Friday			1.00	03.00	1.55	
	Weekends		64.00	1.00	65.00	1.56	
			2 11 20				
Family history search			21.00	1.00	22.00	4.76	
First class post			1.70	0.05	1.75		
First class signed for			4.50	0.10	4.60		
Special delivery guaranteed by 1pm			16.90	0.30	17.20	1.78	

		20	24/25	2025/26	2025/26			
Service	Comments	Current (-	Suggested	Proposed New		Additional Comments	
Service	Comments	Current	"Iui ge	Increase	Rate		Additional Comments	
			f	f	f	%		
Airmail			5.60	0.10	5.70			
Copy certificates of entries in the registers of births, deaths,	statutory fee		11.00	1.50	12.50			
and marriages				2.00				
Proof of life for foreign pensions	1		11.00	0.20	11.20	1.82		
Document certification	per document		6.40	0.10	6.50			
Ceremony Enhancements	New Fee		0.00	0.120	50.00			
Legal Services			0.00		00.00			
Assignments including Licence to assign			.87.45	9.35	196.80	4.99		
New Lettings (including Licences to underlet)			87.45	9.35	196.80			
Licences to Assign			87.45	9.35	196.80			
Licences to Assign	 		87.45	9.35	196.80			
Licence for Altercation			74.90	8.75	183.65			
Deed of Rectification (lease or transfer)	 		62.55	3.15	65.70			
Release Right to Buy Covenant	 		24.95	6.25	131.20			
Deed of Covenant	 		24.95	6.25	131.20			
Mortgage Redemption Fee	 		37.45	1.85	39.30			
Concessions	 		.87.45	9.35	196.80			
Simple Workshop Tenancies	 		49.80	12.50	262.30			
Simple Grazing Licences	+		62.55	3.15	65.70			
Simple Grazing Electrices Simple Farm Business Tenancies	+		49.80	12.50	262.30			
Simple Farm Business Tenancies			.43.60	12.50	202.30	3.00		
Property Services								
Assignments including negotiating Licence to assign			93.70	99.06	192.76	105.72		
Negotiating New Lettings		· ·	.87.15	5.61	192.76	3.00		
Processing Licence for alteration requests			93.70	99.06	192.76	105.72		
Negotiating wayleaves, agreements, licences for utilities and		:	.87.15	5.61	192.76	3.00		
telecommunications	1							
Consultation on Deed of			31.25	33.18	64.43	106.18		
Rectification (lease or transfer) - unless Council error				0.00				
Release of covenant negotiations	plus any external		93.70	6.30	100.00	6.72		
	valuation fees applicable							
	charged at cost							
Negotiating Sales of land to adjoining owners			.87.15	62.85	250.00	33.58		
Negotiating terms for other transfers (unless major site which			74.85	11.25	386.10			
will be on case-by-case basis)								
Simple Grazing, concession, filming Licences			93.70	56.30	150.00	60.09		
Simple Farm Business tenancies			49.80	7.49				
Easements			24.95	67.81	192.76			
Human Resources								
DBS Umbrella Body Checks for External Organisations			17.00	0.50	17.50	2.94	Statutory Increase	

		2024/25	2025/26	2025/26			
Service	Comments	Charge	Suggested			Additional Comments	
		 	Increase	Rate			
		£	£	£	%		
Payroll Bureau Service for External Organisation		125.15	3.75	128.90			
,							
Land Charges							
1. PLANNING AND BUILDING REGULATIONS							
1.1 Decisions and Pending Applications		1					
Which of the following relating to the property have been							
(a) a planning permission		4.62	0.23	4.85	4.98		
(b) a listed building consent)		4.62	0.23	4.85	4.98		
(c) a conservation area consent		4.62	0.23	4.85	0.05		
(d) a certificate of lawfulness of existing use or development		4.62	0.23	4.85			
(e) a certificate of lawfulness of proposed use or development		4.62	0.23	4.85	4.98		
[(-,			5.25				
(f) a certificate of lawfulness of proposed works for listed		0.00	0.00	0.00	n/a		
buildings		1			,		
(g) a heritage partnership agreement		4.62	0.23	4.85	4.98		
(h) a listed building consent order		0.00	0.00	0.00			
(i) a local listed building consent order		2.49	0.12	2.61	4.82		
(j) building regulations approval		2.49	0.12	2.61			
(k) a building regulation completion certificate and		2.49	0.12	2.61			
(I) any building regulations certificate or notice issued in		21.13	0112	2.01			
respect of work carried out under a competent person self-							
certificate scheme?							
1.2. Planning Designations and Proposals							
What designations of land use for the property or the area,		4.97	0.25	5.22	5.03		
and what specific proposals for the property, are contained in		,	0.23	3.22	3.00		
any existing or proposed development plan?							
any existing or proposed development plan.							
2. ROADS AND PUBLIC RIGHTS OF WAY							
2.1 Which of the roads, footways and footpaths named in the							
application for this search (via boxes B and C) are:							
application for this scarcif (via boxes b and c) are:							
(a) highways maintainable at public expense;		2.49	0.12	2.61	4.82		
(b) subject to adoption and, supported by a bond or bond		2.49	0.12	2.61			
waiver			0,12	2.01	2		
(c) to be made up by a local authority who will reclaim the cost		2.49	0.12	2.61	4.82		
from the frontagers;]	0.12	2.01	1.02		
(d) to be adopted by a local authority without reclaiming the		2.49	0.12	2.61	4.82		
cost from the frontagers ?			0,12	2.01	2		
PUBLIC RIGHTS OF WAY		-					
ODES MOITS OF WAT	ļ						

		2024/25	2025/26	2025/26		
Service	Comments	Current Charge	Suggested	Proposed New	Increase	Additional Comments
			Increase	Rate		
		£	£	£	%	
2.2 Is any public right of way which abuts on, or crosses the		2.49	0.12	2.61	4.82	
property, shown on a definitive map or revised definitive						
map?						
2.3 Are there any pending applications to record a public right		2.49	0.12	2.61	4.82	
of way that abuts, or crosses the property, on a definitive map						
or revised definitive map?						
2.4 Are there any legal orders to stop us, divert, alter or create		2.49	0.12	2.61	4.82	
a public right of way which abuts, or crosses the property not						
yet implemented or shown on a definitive map?						
2.5 If so, please attach a plan showing the approximate route.		5.69	0.28	5.97	4.92	
OTHER MATTERS						
Apart from matters entered on the registers of local land						
charges, do any of the following matters apply to the						
3.1. Land Required for Public Purposes						
Is the property included in land required for public purposes?		2.49	0.12	2.61	4.82	
3.2. Land to be Acquired for Road Works						
Is the property included in land required for road works?		1.30	0.07	1.37	5.38	
3.3. Drainage Matters						
(a) Is the property served by a sustainable urban drainage		1.65	0.08	1.73	4.85	
(b) Are there SuDs features within the boundary of the		1.65	0.08	1.73	4.85	
(c) If the property benefits from a SuDs for which there is a		1.65	0.08	1.73	4.85	
charge, who bills the property for the surface water drainage						
3.4 Nearby Road Schemes						
Is the property (or will it be) within 200 metres of any of the						
following-:						
(a) the centre line of a new trunk road or special road specified	1	1.30	0.07	1.37	5.38	
in any order, draft order or scheme;						
(b) the centre line of a proposed alteration or improvement to		1.30	0.07	1.37	5.38	
an existing road involving construction of a subway,						
(c) the outer limits of construction works for a proposed		 1.30	0.07	1.37	5.38	
alteration or improvement to an existing road, involving (i)						
(d) the outer limits of (i) construction of a new road to be built		1.30	0.07	1.37	5.38	
by a local authority; (ii) an approved alteration or						
improvement to an existing road involving construction of a						
(e) the centre line of the proposed route of a new road under		 1.30	0.07	1.37	5.38	

			2024/25	2025/26	2025/26		
Service	Comments		Current Charge	Suggested	Proposed New		Additional Comments
			ŭ	Increase	Rate		
			£	£	£	%	
(f) the outer limits of (i) construction of a proposed alteration			1.30	0.07	1.37	5.38	
or improvement to an existing road involving construction of a							
subway, underpass, flyover, footbridge, elevated road or dual							
carriageway; (ii) construction of a roundabout (other than a							
3.5. Nearby Railway Schemes							
(a) Is the property (or will it be) within 200 metres of the			8.05	0.40	8.45	4.97	
(b) Are there any proposals for a railway, tramway, light			8.29	0.41	8.70	4.95	
railway or monorail within the Local Authority's boundary?			0.20	S	5.7.6		
3.6. Traffic Schemes							
Has a local authority approved but not yet implemented any							
of the following for the roads, footways and footpaths (which							
are named In Boxes B and C) and are within 200 metres of the							
boundaries of the property?							
(a) permanent stopping up or diversion;			1.07	0.05	1.12		
(b) waiting or loading restrictions;			1.07	0.05	1.12		
(c) one way driving;			1.07	0.05	1.12		
(d) prohibition of driving;		<u> </u>	1.07	0.05	1.12		
(e) pedestrianisation;			1.07	0.05	1.12		
(f) vehicle width or weight restriction;			1.07	0.05	1.12		
(g) traffic calming works including road humps			1.07	0.05	1.12		
(h) residents parking controls;			1.07 1.07	0.05 0.05	1.12 1.12		
(i) minor road widening or improvement; (j) pedestrian crossings;			1.07	0.05	1.12		
(k) cycle tracks;			1.07	0.05	1.12		
(I) bridge building;			1.07	0.05	1.12		
(Prior to publicity programmes for schemes etc).			1.07	0.03	1.12	4.07	
3.7. Outstanding Notices							
Do any statutory notices which relate to the following matters							
(a) building works			3.79	0.19	3.98	5.01	
(b) environment			3.79	0.19	3.98		
(c) health and safety			3.79	0.19	3.98		
(d) housing			3.79	0.19	3.98		
(e) highways			3.79	0.19	3.98		
(f) public health			3.79	0.19	3.98		
(g) flood and coastal erosion risk management			3.79	0.19	3.98		
3.8. Contravention of Building Regulations							
Has a local authority authorised in relation to the property any			2.49	0.12	2.61	4.82	
proceedings for the contravention of any provision contained							
3.9. Notices, Orders, Directions and Proceedings under							
Do any of the following subsist in relation to the property, or							
(a) an enforcement notice;			1.30	0.07	1.37	5.38	

		2024/25	2025/26	2025/26		
Service	Comments	Current Charge	Suggested	Proposed New	Increase	Additional Comments
		ŭ	Increase	Rate		
		£	£	£	%	
(b) a stop notice;		1.30	0.07	1.37	5.38	
(c) a listed building enforcement notice;		1.30	0.07	1.37	5.38	
(d) a breach of condition notice;		1.30	0.07	1.37	5.38	
(e) a planning contravention notice;		1.30	0.07	1.37	5.38	
(f) another notice relating to breach of planning control;		1.30	0.07	1.37	5.38	
(g) a listed building repairs notice;		1.30	0.07	1.37	5.38	
(h) in the case of a listed building deliberately allowed to fall		1.30	0.07	1.37	5.38	
into disrepair, a compulsory purchase order with a direction						
(i) a building preservation notice;		1.30	0.07	1.37	5.38	
(j) a direction restricting permitted development;		1.30	0.07	1.37	5.38	
(k) an order revoking or modifying planning permission;		1.30	0.07	1.37	5.38	
(I) an order requiring discontinuance of use or alteration or		1.30	0.07	1.37	5.38	
(m) a tree preservation order;		1.30	0.07	1.37	5.38	
(n) proceedings to enforce a planning agreement or planning		1.30	0.07	1.37	5.38	
We currently do not have CIL in place. It will be at least						
3.10 Community Infrastructure Levy (CIL)						
(a) Is there a CIL charging schedule?		n/a		n/a		
(b) If yes, do any of the following subsist in relation to the		n/a		n/a		
(i) a liability notice?		n/a		n/a		
(ii) a notice of chargeable development?		n/a		n/a		
(iii) a demand notice?		n/a		n/a		
(iv) a default liability notice?		n/a		n/a		
(v) an assumption of liability notice?(vi) a commencement		n/a		n/a		
(C) Has any demand notice been suspended?		n/a		n/a		
(d) Has the local authority received full or part payment of any		n/a		n/a		
(e) Has the local authority received any appeal against any of		n/a		n/a		
(f) Has a decision been taken to apply for a liability order?		n/a		n/a		
(g) Has a liability order been granted?		n/a		n/a		
(h) Have any other enforcement measures been taken?		n/a		n/a		
3.11. Conservation Area Do the following apply in relation to						
(a) the making of the area a Conservation Area before 31		2.49	0.12	2.61	4.82	
(b) an unimplemented resolution to designate the area a		2.49	0.12	2.61	4.82	
3.12. Compulsory Purchase Has any enforceable order or		2.49	0.12	2.61	4.82	
decision been made to compulsorily purchase or acquire the						
3.13. Contaminated Land						
Do any of the following apply (including any relating to land						
adjacent to or adjoining the property which has been						
(a) a contaminated land notice;		1.07	0.05	1.12		
(b) in relation to a register maintained under Section 78R of		1.07	0.05	1.12	4.67	
(i) a decision to make an entry;		1.07	0.05	1.12	4.67	
(ii) an entry;		1.07	0.05	1.12	4.67	
(c) consultation with the owner or occupier of the property		1.07	0.05	1.12	4.67	
conducted under Section 78G(3) of the Environmental						

		2024/25	2025/26	2025/26		
Service	Comments	Current Charge	Suggested	Proposed New	Increase	Additional Comments
			Increase	Rate		
		£	£	£	%	
		4.22	2.07	4.07	5.00	
3.14. Radon Gas Do records indicate that the property is in a		1.30	0.07	1.37	5.38	
"Radon Affected Area" as identified by Public Health England						
3.15 Assets of Community Value						
(a) Has the property been nominated as an asset of		n/a		n/a		
(i) Is it listed as an asset of community value?		n/a		n/a		
(ii) Was it excluded and placed on the "nominated but not		n/a		n/a		
(iii) Has the listing expired?		n/a		n/a		
(iv) Is the Local Authority reviewing or proposing to review		n/a		n/a		
(b) If the property is listed:		n/a		n/a		
(i) Has the local authority decided to apply to the Land Registry	1	n/a		n/a		
(ii) Has the local authority received a notice of disposal?		n/a		n/a		
(iii) Has the community interest group requested to be		n/a		n/a		
1. References to the provisions of particular Acts of Parliament						
or Regulations include any provisions which they have						
replaced and also include existing or future amendments or re-						
2. The replies will be given in the belief that they are in						
accordance with information presently available to the officers						
of the replying local authority, but none of the local						
authorities or their officers accepts legal responsibility for an						
incorrect reply, except for negligence. Any legal responsibility						
for negligence will be owed to the person who raised the						
enquiries and the person on whose behalf they were raised. It						
3. This form should be read in conjunction with the guidance						
4. Area means any area in which the property is located.						
5. References to the Local Authority include any predecessor						
Local Authority and also any Local Authority committee, sub-						
committee or other body or person exercising powers						
delegated by the Local Authority and their approval includes						
their decision to proceed. The replies given to certain						
enquiries cover knowledge and actions of both the District						
6. Where relevant, the source department for copy documents						
should be provided.						
LLC1		6.00	0.00	6.00	0.00	
CON29		119.00	7.00	126.00	5.88	
CON290 4-21		11.00	0.50	11.50	4.55	
Enquiry 22		14.00	0.75	14.75	5.36	
Freedom of Information						

Appendix D(iv) Fees and Charges
Directorate: Corporate Resources

Where applicable, VAT will be charged at the current rate

Service	Comments	2024/25 Current Charge	•	Proposed New	Increase	Additional Comments
		£	£	£	%	
Environmental Information Regulations (EIR) Requests	Hourly Rates	25.00	5.00	30.00	20.00	

		2024/25	2025/26	2025/26		
Service	Comments	Current Charge	Suggested			Additional Comments
Scribe	Comments	current charge	Increase	7	merease	Additional Comments
		f	f	f	%	
ENGINEERING - SERVICE CHARGES			_	_	7.0	
COASTAL CAR PARKS						
Harbour Road and Nells Point, Barry. Brig y Don and Rivermouth,						
Ogmore By Sea, Cymlau, Southerndown						
Cars (Up to 2 Hours)		2.00	0.00	2.00	0.00	Pending Car Park Report Jan 25
Cars (Up to 4 Hours)		4.00	0.00	4.00		Pending Car Park Report Jan 25
Cars (Up to 6 Hours)		6.00	0.00	6.00		Pending Car Park Report Jan 25
Cars All Day		8.00	0.00	8.00		Pending Car Park Report Jan 25
Coaches (where space available)		35.00	0.00	35.00		Pending Car Park Report Jan 25
Coastal Season Parking Tickets						5 6 5 5
6 Months	Coastal Permits are valid	60.00	5.00	65.00	8.33	
	for use at any chargeable					
	Vale of Glamorgan					
	Council run resort car					
	park					
12 Months	Coastal Permits are valid	100.00	5.00	105.00	5.00	
	for use at any chargeable	200.00	5.00		5.55	
	Vale of Glamorgan					
	Council run resort car					
	park					
Replacement Charge for Lost/ Change of Vehicle	ļ.	25.00	0.00	25.00	0.00	
Reserving parking bays or sections of adopted highway for filming	This should be moved	80.00	5.00	85.00	6.25	
implemented by highways authority only.	down to Highway			55.55	3.23	
	Maintenance section for					
	neatness					
Refresh H Bar Markings		New Charge		Price on request		
H Bar Markings Administration and works Cost		427.00	13.00		3.04	
S C C C C C C C C C C C C C C C C C C C						
TOWN CENTRE CAR PARKS						
Wyndham Street, Barry and Cowbridge Town Hall Car Park	Check Cowbridge Town					
	Hall					
Cars (up to 2 Hours)	Charges apply Monday -	Free		Free		
	Saturday from 8am -					
	6pm					
Cars (up to 4 Hours)	Charges apply Monday -	2.50	0.00	2.50	0.00	
Cars (All Day)	Charges apply Monday -	6.50	0.00			
	Saturday from 8am -					
	6pm					
	1-1	 				

Service	Comments	2024/25 Current Charge £	2025/26 Suggested Increase £	2025/26 Proposed New Rate £	Increase	Additional Comments
Traffic Counts - Supply of Exiting Data	For copy of data already held. Any additional works to be charged on a time charge basis to be agreed with applicant	207.00	8.00	215.00	3.86	
Traffic Counts - Obtaining New Data		623.00	22.00	645.00	3.53	
Permanent Traffic Order	Change Per Committee Report	4,925.00	150.00	5,075.00	3.05	
Supply of Accident Data	(where permitted by copyright) For copy of data already held. Any additional work to be charged on a time charge basis to be agreed with applicant.	205.00	10.00	215.00	4.88	
Adoption / Search Requiring A4 Plan		27.00	3.00	30.00	11.11	
Complex Search		160.00	5.00	165.00	3.13	
House Name Change		160.00	5.00	165.00	3.13	
Proof of Address Letter		53.00	2.00	55.00	3.77	'
Change of Existing Street Name	Once agreed by all residents	213.00 plus 53.00	8.00	£219.00 plus £55.00	3.00	
Street Name / Number Redraw		2,623.00	127.00	2,750.00	4.84	1
Technical Approval of Highway Structures	Value shown is a minimum. Any additional work to be charged on a time charge basis to be agreed with applicant.	534.00	16.00	550.00	3.00	

		2024/25	2025/26	2025/26		
Service	Comments	Current Charge			Increase	Additional Comments
SCI VICE	Comments	Current Charge	Increase		mercase	Additional comments
		f	f	f	%	
Tourism Sign Design, Cost Estimate, Manufacture and Erection	Non-Refundable charge	373.00	12.00	385.00	3.22	
Tourism sign sesign, cost estimate, manadetare and erection	to prepare design and	373.00	12.00	303.00	5.22	
	provide cost estimate.					
	Any additional work to					
	be charged on a time					
	charge basis agreed with					
	applicant. Manufacture					
	and erection costs as					
	agreed with applicant.					
SAB Pre - Applicaton; not including meeting		Up to 20		Up to 20		
		Properties or		Properties or		
		2000m2 - £373.		2000m2 - £385.		
		Over 20 Properties		Over 20 Properties		
		or 2000m2 - 1,067		or 2000m2 -		
				£1100		
SAB Pre - Application; including meeting		Up to 20		Up to 20		
		Properties or		Properties or		
		2000m2 - £480.		2000m2 - £495.		
		Over 20 Properties		Over 20 Properties		
		or 2000m2 - 1,280		or 2000m2 -		
				£1320		
SAB Pre - Application; Site Visit		210.00			2.38	
Provision of Grit Bin or Salt Container (Subject to approval)		534.00			3.00	
Refill of Grit Bin or Salt Container		160.00	5.00	165.00	3.13	
Additional Street Name Plate		277.00	8.00	285.00	2.89	
TRANSPORTATION						
School Transport - Contracted Mainstream Services						
Annual Travel Pass (where available)		12.00	3.00	15.00	25.00	
Annual Travel Pass (where available)		450.00	0.00	450.00	0.00	
Greenlinks Fares						
Membership Fee		6.00			16.67	
1 Zone Single		2.50			20.00	
1 Zone Return		3.50			14.29	
2 Zone Single		3.50	0.50	4.00	14.29	
2 Zone Return		 5.00	0.00	5.00	0.00	
3 Zone Single		5.00	0.00	5.00	0.00	
3 Zone Return		6.00	0.00	6.00	0.00	
Greenlinks Group Hire						

			2024/25	2025/26	2025/26		
Service	Comments		Current Charge		Proposed New		Additional Comments
				Increase	Rate		
			£	£	£	%	
Half Day			35.00	5.00	40.00	14.29	
Full Day			70.00	10.00	80.00	14.29	
Charge per Miles Travelled	Per Mile		0.53	0.07	0.60	13.21	
Garage							
MOT'S			54.75	0.00	54.75	0.00	
HIGHWAYS / ENGINEERING							
Connection to Highway Surface Drainage (Re-Cover all Costs)	From		1,000.00	0.00	1,000.00	0.00	
To permit connection from private property to highway drainage			1,000.00	0.00	1,000.00	0.00	
system:							
(i) each individual property							
(ii) per 100m2 of roof and yard from commercial/industrial sites.							
Castian 270 / 20 mains and task size language of datails union to							
Section 278 / 38 review and technical approval of details prior to							
agreement being implemented:	Bond value up to £7,000	Minimum chargo	300.00	0.00	200.00	0.00	
To approve a set of drawings for sites.	Bolla value up to £7,000	Ivilillinuili charge	300.00	0.00	300.00	0.00	
To approve a set of drawings for sites.	Bond value up to	Minimum charge	600.00	0.00	600.00	0.00	
To approve a set of aratimigo for sites.	£15,000	I charge	000.00	0.00	000.00	0.00	
To approve a set of drawings for sites	Bond value over £15,000	Minimum charge	1,200.00	0.00	1,200.00	0.00	
			·		ŕ		
A charge of on cost for inspection fees for each month the sites are	Per hr		65.00	0.00	65.00	0.00	
continued to be inspected beyond the time limit within the legal							
agreement to be charged at an hourly rate of £65 / hr.							
Section 20 Inspections							
Section 38 Inspections Inspecting works up to a value of £15,000	Minimum fee		1,125.00	0.00	1 125 00	0.00	
Where works have a value greater than £15,000 a fee of 7.5%	iviinimum ree		1,125.00	0.00	1,125.00	0.00	
(Engineering Fees only) is charged for any Section 38 or 228							
agreement under the Highways Act 1980 or any other agreement for							
the adoption of a road.							
Where works have a value greater than £15,000 a fee of 10% is							
requested for any Section 38 / 278 or 278 Agreement under the							
Highways Act 1980.							
Review of Extinguishment of Highways							
Recover all costs associated with enquiries associated with							
extinguishment of the highway.							
A charge of non-refundable charge to provide advice on the process	Initial advice		250.00	0.00	250.00	0.00	
and a decision in principle whether a highway extinguishment would							
likely be granted.							

		2024/25	2025/26	2025/26		
Service	Comments	Current Charge	_		Increase	Additional Comments
Jet vice	Comments	Current Charge	Increase	-	iliciease	Additional Comments
		ے	r	rate	0/	
	Hourly rate thereafter	65.00	0.00	65.00	0.00	
	Hourly rate thereafter	03.00	0.00	03.00	0.00	
Pre check for Requests for AIP's in relation to Structures						
	Initial enquiry (half day)	300.00	0.00	300.00	0.00	
Recover of costs associated with process of technical approval for						
highway structures, including culverts, retaining walls and bridges.						
All technical approvals to be completed in accordance with CG300 of						
the DMRB as appropriate. Initial enquiry and thereafter hourly rate.						
	Hourly rate thereafter	65.00	0.00	65.00	0.00	
Design Line and Signs	Hourly rate	 55.00	0.00	55.00	£0.00	Note minimum charge
To provide advice or undertake technical design of highway signs and						
road markings for internal and external clients to appropriate						
highway standards. Charged at an hourly rate subject to a minimum						
fee or charge of £350.						
Recovery of Personal Items from Gullies / Drainage systems		277.00	8.00	285.00	2.89	
Charge for Shields for LED Lights		107.00	3.00	110.00	2.80	
FOOTBALL AND RUGBY						
Senior						
Hire of pitch and changing facilities	Per Match	65.00	2.00	67.00	3.08	
Hire of pitch	Per Match	49.00	1.50	50.50	3.06	
Hire of pitch and changing facilities (coaching day)	Per Day	95.00	3.00	98.00	3.16	
For games organised through the Vale of Glamorgan League		58.00 (Maximum	2.00	£60.00 (Maximum	3.40	
		Charge to Club		Charge to Club		
		54.00)		£56.00)		
New Charge Adam Wenvoe Petanque						
	Per 12 months (trial)	250.00	0.00	250.00	0.00	
of petanque court to be undertaken by club)						
Hourly usage of Pavilion room and changing (short term use - up to 3	Per hour	12.00	0.00	12.00	0.00	
hours)						
Half day usage of Pavilion room and changing - without attendant	Per half day	67.00	0.00	67.00	0.00	
E II de la constitución de la co	D C. II. d.	100.00	0.00	400.00	2.22	
Full day usage of Pavilion room and changing - without attendant	Per full day	103.00	0.00	103.00	0.00	
Youth						
Hire of pitch and changing facilities	Per Match	38.00	1.25	39.25	3.29	
Hire of Pitch	Per Match	26.00	0.80		3.08	
Hire of pitch and changing facilities (coaching day)	Per Day	95.00	3.00		3.16	
Junior (U12/U11 - 9v9) (U16/U15/U14/U13	,	33.30	3.00	50.00	5.10	
Hire of pitch and changing facilities	Per Match	14.00	0.45	14.45	3.21	
Lime of predicate changing radiities	1714 (011	17.00	0.43	17.43	5.21	<u> </u>

		2024/2	2025/26	2025/26			
Service	Comments	Current Charge			Increase	Additional Comments	
			Increase	-			
		1	£	£	%		
Hire of pitch	Per Match	9.00	0.30	9.30	3.33		
Hire of pitch and changing facilties (coaching day)	Per Day	95.00	3.00	98.00	3.16		
Minis							
Hire of pitch	Per Game						
Changing facilities (1 Team)		14.00	0.50	14.50	3.57		
Changing facilities(up to 5 mini age groups)	Per Morning	22.00	0.70	22.70	3.18		
Hire of pitch and changing facilties (coaching day)	Per Day	95.00	3.00	98.00	3.16		
Cricket - Without Attendant							
Hire of pitch (weekday)	Per Match	67.00	2.00	69.00	2.99		
Hire of Pitch (Midweek Evening)	Per Match	57.00	1.75	58.75	3.07		
Hire of Pitch (Saturday)	Per Match	73.00	2.00	75.00	2.74		
Hire of Pitch (Sunday)	Per Match	100.00	3.00	103.00	3.00		
Youth & Junior hire including schools of pitch	Per AM / PM	17.00			2.94		
Schools	Per AM / PM	50.00			3.00		
Deposit Returnable for Keys	·	107.00			2.80		
· ·							
ALLOTMENTS							
Barry / Rhoose	Per 25.3m2 (1 Perch)	12.00	0.50	12.50	4.17		
Cowbridge	Per 25.3m2 (1 Perch)	15.00	0.50	15.50	3.33		
JENNER PARK							
Barry Town United First Team - Full Pitch	Per Hour (excl Lighting)	Removed Normal	n/a	Removed Normal	0.00		
		Hire Fees		Hire Fees			
Barry Town United First Team - Half	Per Hour (inc. reduced	Removed Normal	n/a	Removed Normal	0.00		
	lights)	Hire Fees		Hire Fees			
Barry and Vale Harriers	Per Hour (inc reduced	37.00	1.00	38.00	2.70		
	lights)						
Intersensory Cycle Club	Free	Free	0.00		0.00		
Full Pitch - Football	Per Hour (excl.lights)	90.00			3.33		
Half Pitch - Football	Per Hour (excl.lights)	55.00	1.75	56.75	3.18		
Schools Use of Jenner Park for Sports Days							
Junior Schools - Vale		87.00	3.00	90.00	3.45		
Senior School - Vale		128.00	3.75	131.75	2.93		
Athletic Track	Per Hour (inc.reduced	106.00	3.50	109.50	3.30		
	lighting when required)						
Commercial Hire							
Full Lighting (per hour)	Per Hour	87.00			3.45		
Reduced Lighting (per hour)	Per Hour	21.00	0.75	21.75	3.57		

		2024/25	2025/26	2025/26		
Service	Comments	Current Charge	Suggested	Proposed New	Increase	Additional Comments
			Increase	Rate		
		£	£	£	%	
KINGS SQUARE						
Local or National Charities	Hiring organisations to	By Negotiation	0.00	By Negotiation	0.00	
	ensure all statutory permissions have been					
	obtained at hirers cost.					
	obtained at fillers cost.					
Other Commercial Organisations	Single pitch either	256.00	4.00	260.00	1.56	
	sharing the square with					
	other local or national					
	charities or other					
	commercial users.					
	Hiring organisation to					
	ensure all statutory					
	permissions have been					
	obtained at hirers cost.					
	(Minimum Fee)					
COMMERCIAL ACTIVITIES IN PARKS						
Fitness classes in park		Licence fee by		Licence fee by		
		negotiation		negotiation		
Commercial Events within Parks / Openspaces / Recreation Grounds		Licence fee by		Licence fee by		
		negotiation		negotiation		
DEDICATION BENCHES						
Shared Bench	Price Per Plaque	300.00	10.00	310.00	3.33	
Exclusive Bench (Depending on Location)	Single Plaque	750.00	20.00	770.00	2.67	
Placement of a new bench on existing plinth (Depending on Location		From 1,379.00	41.00	From £1,420	3.00	
and Style)	Administration Costs /	110111 1,373.00	12.00	110111 21, 120	3.00	
	Installation and VAT					
DEDICATED TREES	1	100 55	10.22			
Dedicated Tree	No plaques permitted, from £320	402.00	13.00	415.00	3.23	
PIER PLAQUES						
Small Pier Plaques	100mm x 12mm (Max 20	150.00	5.00	155.00	3.33	
	Charaters including					
	Spaces)					

			2024/25	2025/26	2025/26		
Service	Comments		Current Charge			Increase	Additional Comments
			current charge	Increase		mercuse	riduitional comments
			t	f	f	%	
Large Pier Plaques	100mm x 36mm (Max 60		200.00	5.00	205.00	2.50	
Large Fier Flaques	Characters including		200.00	3.00	203.00	2.30	
	spaces)						
	spaces _j						
TRADING/HIGHWAYS LICENCES							
TRADING/TIIGTIWATS EICENCES							
Café Style Licences to Trade on the Highway							
1 - 2 Table wih up to 8 Chairs / Seats			267.00	8.00	275.00	3.00	
3 - 4 Tables with up to 16 Chairs / Seats			534.00	16.00		3.00	
5 - 10 Tables with up to 40 Chairs / Seats			1,067.00	33.00		3.09	
11+ Tables with over 40 Chairs / Seats £35.00 per annum per chair	Plus £35 per annum per		1,601.00		·	3.06	
over 40 chairs	chair over 40 Chairs		1,001.00	45.00	1,030.00	3.00	
over 40 chairs	Chair Over 40 Chairs						
Outdoor Trading Area for the Sale of Goods: Outside Trading Area							
to be no greater than 10 Square Metres on the adopted footway.							
to be no greater than 10 Square Metres on the adopted rootway.							
Under 5 Square Metres	Annual Charge		267.00	8.00	275.00	3.00	
Over 5 Square Metres but no greater than 10m2	Annual Charge		534.00	16.00	550.00	3.00	
Outdoor Trading Area for business quipment occupying the							
highway/carriageway							
1 parking space	NEW ANNUAL CHARGE		0.00	0.00	1,000.00	0.00	
per additional parking space	NEW ANNUAL CHARGE		0.00	0.00	1,000.00	0.00	
A frame advertising board:	An application for A		119.00	3.50	122.50	2.94	
	Frame advertising board						
	with a maximum of two						
	advertising boards per						
	business. Annual Charge						
Street Works Licence	For each 150 metre		570.00	15.00	585.00	2.63	
	length						
Crane working on Highway, without the requirement of Traffic	Per day if no traffic		480.00	15.00	495.00	3.13	
Management	management is required						
Town over a Treffic Order			550.00	20.00	500.00	2.02	
Temporary Traffic Order			660.00			3.03	
Emergency or 5 Days Order			554.00	16.00	570.00	2.89	

		2024/25	2025/26	2025/26		
Service	Comments	Current Charge			Increase	Additional Comments
			Increase			
		£	£	£	%	
Unauthorised skip / scaffolding / containers on the highway	(plus the relevant permit	111.00	4.00	115.00	3.60	
	charge) each occurance					
	for an unauthorised skip					
	/ scaffolding					
Charge for return of illegal banners or obstructions removed from	Each Item	111.00	4.00	115.00	3.60	
public highway						
Replacement of alley gate key (Lost or Damaged)	Per Key	24.00	6.00	30.00	25.00	
Master Key for Alley Gates (Organisations ONLY)	Per Key	27.00	13.00	40.00	48.15	
Replacement of allotment key (lost or damaged)	Per Key	24.00	1.00	25.00	4.17	
Canopy, structure or sign overhanging the highway; (Section 177		107.00	3.00	110.00	2.80	
Highway Act)						
New crossovers		262.00	8.00	270.00	3.05	
Widen existing crossovers		262.00	8.00	270.00	3.05	
Provisional Crossover licence agreement	where a low upstand	118.00	4.00	122.00	3.39	
	kerb is present and the					
	footway appears to be of					
	sound condition.					
Making excavation in the highway licence Section 171 HA 180	For each 150 metre	565.00	17.00	582.00	3.01	
	length of highway					
Crane "Sail Over Highway" Licence	Each Licence	129.00	4.00	133.00	3.10	
Skip on the Highway Permit	Per Month	75.00	2.25	77.25	3.00	
Container on the Highway Permit	Per Month	125.00	3.75	128.75	3.00	
Scaffolding on the Highway Permit	Per Month	125.00	3.75	128.75	3.00	
Hoarding on the Highway Permit	Per Month	125.00	3.75	128.75	3.00	
Portable toilet on the Highway Permit	NEW Per Month	0.00	0.00	125.00	0.00	
Building material store on the Highway Permit	NEW Per Month	0.00	0.00	125.00	0.00	
Highways - Additional Charges for Temporary Signs:						
Temporary Events signing on Highway (Max Number 10) -	Max 10	160.00	5.00	165.00	3.13	
Assessment Fee						
Temporary Events signing on Highway (Exceeding 10) - Assessment	Exceeding 10	213.00	6.50	219.50	3.05	
Fee £150						
Temporary directional signing to new development for up to 6	6 Months	160.00	5.00	165.00	3.13	
months (per 5 No. signs) - Assessment Fee £75						
Temporary directional signing to new development 6 months	Additional 6 Months	160.00	5.00	165.00	3.13	
extension (per 5 No. Signs) - Assessment Fee £75						
Temporary 12 months licence to lay a protected cable across	Annual Charge	 192.00	7.00	199.00	3.65	
footway to facilitate EV Charging in residential terraced streets with						
no off road parking; conditions to be considered for license.						

			2024/25	2025/26	2025/26		
Service	Comments		Current Charge	Suggested	Proposed New	Increase	Additional Comments
			ŭ	Increase	Rate		
			£	£	£	%	
SPONSORSHIP							
Roundabout - Bronze	Min Annual Charge		2,369.00	131.00	2,500.00	5.53	
Roundabout - Silver	Min Annual Charge		3,553.00	127.00	3,680.00	3.57	
Roundabout - Gold	Min Annual Charge		4,737.00	143.00	4,880.00	3.02	
Gateway Sign - Platinum	Min Annual Charge		5,922.00	178.00	6,100.00	3.01	
COMMERCIAL WASTE CHARGES							
Per 25 Sack Bundle			120.00	3.60	123.60	3.00	
Per 250 Sack Bundle			1,280.00	38.40	1,318.40	3.00	
GARDEN WASTE CHARGES							
Up to 8 bags			36.00	10.00	46.00	27.78	
Unlimited bags			54.00	10.00	64.00	18.52	
Plastic Wheeled Bins							
140L - Emptying Charge			8.00	0.00	8.00	0.00	
240L - Emptying Charge			14.00	0.00	14.00	0.00	
360L - Emptying Charge			19.00	1.00	20.00	5.26	
500L - Emptying Charge			26.00	1.00	27.00	3.85	
660L - Emptying Charge			35.50	1.50	37.00	4.23	
1100L - Emptying Charge			47.50	1.50	49.00	3.16	
Charge for servicing any wheeled bin identified above that adopts a							
compaction system for handling residual waste.							
COMMERCIAL RECYCLING CHARGES							
Commercial Recycling Sack Charges							
Commercial Biodegradable Food Waste Bags							
Pack of 50 Biodegradable sacks to fit a 5L kitchen caddy	Additional Liners		2.50		2.50		
Pack of 25 Biodegradable sacks to fit a 23L kerbside caddy	Additional Liners		3.50		3.60	2.86	
Pack of 20 Biodegradable sacks to fit a 70L bin	Additional Liners		6.00	0.20	6.20	3.33	
Plastic Wheeled Bins for Green Waste							
140L - Emptying Charge			3.00		3.09		
240L - Emptying Charge			5.00	0.15	5.15	3.00	
360L - Emptying Charge			6.50	0.20	6.70	3.00	
Segregated Recycling							
140 l - Plastic & Metal	Weekly Charge		By Negotiation				
140 l - Glass	Weekly Charge		By Negotiation				
140 l - Food	Weekly Charge		By Negotiation				
240 I - Plastic & Metal	Weekly Charge	1	By Negotiation				
240 I - Cardboard or Paper	Weekly Charge		By Negotiation				
240 l - Glass	Weekly Charge	1	By Negotiation				
240 I - Food	Weekly Charge		By Negotiation				

			2024/25	2024/25 2025/26 2				
Service	Comments		Current Charge	Suggested	Proposed New	Increase	Additional Comments	
				Increase	Rate			
			£	£	£	%		
360 l - Plastic & Metal	Weekly Charge		By Negotiation					
360 I - Cardboard or Paper	Weekly Charge		By Negotiation					
500 l - Plastic & Metal	Weekly Charge		By Negotiation					
500 I - Cardboard or Paper	Weekly Charge		By Negotiation					
660 I - Plastic & Metal	Weekly Charge		By Negotiation					
660 I - Cardboard or Paper	Weekly Charge		By Negotiation					
1100 l - Plastic & Metal	Weekly Charge		By Negotiation					
1100 l - Cardboard or Paper	Weekly Charge		By Negotiation					
Mix & Match 4 Containers (Plastic & Metals, Paper, Cardboard)	Annual Charge		By Negotiation					
Weekly Collection on RRV								
Quad Bag (Weekly Collection RRV)	Annual Charge		By Negotiation					
23 I Annual Food (Weekly Collection on RRV)	Annual Charge		By Negotiation					
Replacement Charge for Duty of Care Note Documentation			20.00	0.00	20.00	0.00		
Domestic Recycling Services								
Sale - reuse 90L green polypropylene handled sacks for garden waste			2.50	0.00	2.50	0.00		
garage reasons and party propyrene managed states and garage masses				5.66		0.00		
Hygiene Caddy			10.00	0.00	10.00	0.00		
Kitchen Caddy Liner Bags Per Roll					Free			
Blue Dog Poo Bags Pack of 100	Includes VAT at 20%		2.50	0.10	2.60	4.00		
Domestic Waste Collection Service for Bulky Household Goods	Comments							
, ,								
Bulky household goods (up to a max of 3 No. items) at the kerbside	Up to 3 Items		27.00	3.00	30.00	11.11		
Bulky household goods (up to a max of 5 No. items) at the kerbside	Charge for an additional		5.50	0.00	5.50	0.00		
	item (up to a maximum							
	of 2 additional items)							
Administration charge for issuing a HWRC van and / or trailer permit	Per Permit		18.50	0.50	19.00	2.70		
DOCKING CHARGES								
Docking Charges for Waverley and Balmoral (Penarth Pier) within								
normal working hours.								
Weekdays			63.00	2.00	65.00	3.17		
Saturdays			79.00	6.00	85.00	7.59		
Sundays and Bank Holidays			95.00	5.00	100.00	5.26		
Slipway Permits								
Slipway Permits for domestic and pleasure (Penarth and Watch	Annual Charge		150.00	5.00	155.00	3.33		
Tower Bay)								
Slipway Permits for Commercial Use (Penarth)	Annual Charge		151.00	5.00	156.00	3.31		
Replacement or Additional Slipway Keys			24.00	1.00	25.00	4.17		

		2024/25	2025/26	2025/26		
Service	Comments	Current Charge		Proposed New		Additional Comments
Jei vice	Comments	Current Charge	Increase	Rate	iliciease	
		ے	r	rate	%	
BEACH HUT BOOKING FEES		Ľ	I.	T.	/0	
Summer Season 1st April - 31st October						
Large Beach Hut - Full Day - 10am - 8pm		40.00	0.00	40.00	0.00	
Large Beach Hut - Half Day - 2pm - 8pm		20.00	0.00	20.00	0.00	
Small Beach Hut - Full Day - 10am - 8pm		23.00	0.00	23.00	0.00	
Small Beach Hut - Half Day - 2pm - 8pm		14.00	0.00	14.00	0.00	
Winter Season 1st November - 31st March			5.55			
Large Beach Hut - Full Day - 10am - 8pm		14.00	0.00	14.00	0.00	
Small Beach Hut - Full Day - 10am - 8pm		8.00	0.00	8.00	0.00	
Annual Pass 1st April - 31st March						
Large Beach Hut		927.00	23.00	950.00	2.48	
Small Beach Hut		683.00	17.00	700.00	2.49	
Ceremonies (Wedding and Civil Partnerships)						
VENUE						
Beach Hut		1,200.00	50.00	1,250.00	4.17	
Barry Island Amphitheatre		1,200.00	50.00	1,250.00	4.17	
Band Stand		1,200.00	50.00	1,250.00	4.17	
Jackson Bay Beach		1,200.00	50.00	1,250.00	4.17	
		,		,		
FILMING FEES						
Filming on Highways						
Full Day	Guide price negotiable	By Negotiation				
	depending on special	, ,				
	requirements with					
	agreement of Chief					
	Officers Plus VAT where					
	required.					
	'					
Per Hour		By Negotiation				
Filming Within Resorts	COMMENTS					
Full Day	Guide price negotiable	By Negotiation				
	depending on special					
	requirements with					
	agreement of Chief					
	Officers Plus VAT where					
	required.					
	<u> </u>	 				
Per Hour		By Negotiation				
Filming within Car Parks						

		2024/25	2025/26	2025/26		
Service	Comments	Current Charge				Additional Comments
			Increase			
		£	£	£	%	
Full Day	Guide price negotiable	By Negotiation				
	depending on special					
	requirements with					
	agreement of Chief					
	Officers Plus VAT where					
	required.					
Per Hour	Guide price negotiable	By Negotiation				
T CI TIOUI	depending on special	by Negotiation				
	requirements within					
	agreement of Chief					
	Officer plus VAT where					
	required					
	required					
Filming within Parks and Grounds						
Full Day	Guide price negotiable	By Negotiation				
	depending on special					
	requirements within					
	agreement of Chief					
	Officer plus VAT where					
	required					
Per Hour	Guide price negotiable	By Negotiation				
	depending on special					
	requirements within					
	agreement of Chief					
	Officer plus VAT where					
	required					
Commercial Photo Shoot	Comments					
Full Day	Guide price negotiable	By Negotiation				
	depending on special					
	requirements within					
	agreement of Chief					
	Officer plus VAT where					
	required					

			2024/25	2025/26	2025/26		
Service	Comments		Current Charge				Additional Comments
Service	Comments		Current Charge				Additional Comments
			ے	Increase	Rate	%	
Per Hour	Guide price negotiable		By Negotiation			76	
	depending on special		by regoriation				
	requirements within						
	1 '						
	agreement of Chief						
	Officer plus VAT where						
	required						
CEMETERY FEES							
Exclusive Right of Burial	In any earthen grave 7' x		594.00	14.00	608.00	2.36	
	4' (70 years]	100	000.00	2.30	
	In any earthen cremated		312.00	7.00	319.00	2.24	
	remains grave 4' x 3' (70						
	years)						
In Graves for which an Exclusive Right of Burial has been granted	For an interment in an	Below Eighteen Years	440.00	10.00	450.00	2.27	
	earthen grave	(Charged to WG MOU) 1					
	_	Depth					
		Below Eighteen Years	648.00	15.00	663.00	2.31	
		(Charged to WG MOU) 2					
		Depth					
		Below Eighteen Years	885.00	20.00	905.00	2.26	
		(Charged to WG MOU) 3					
		Depth					
		Eighteen years and over	585.00	13.00	598.00	2.22	
		1 Depth					
		Eighteen years and over	822.00	19.00	841.00	2.31	
		2 Depth					
		Eighteen years and over		n/a	n/a	n/a	
		3 Depth					
	For any interment of		310.00	7.00	317.00	2.26	
	cremated remains in any						
	earthen grave						
	For every 1 inch or part		83.00	2.00	85.00	2.41	
	thereof in width						
	excavated for a grave						
	which is to admit a coffin						
	or casket having a						
	greater width than 2' 6".						

		2024/25	2025/26	2025/26		
Service	Comments	Current Charge				Additional Comments
			Increase			
		£	£	£	%	
	Cancellation Fee	50% of original fee	n/a	50% of original fee	n/a	
		(For re-opened		(For re-opened		
		graves only).		graves only).		
	To provide a test dig for	301.00	7.00	308.00	2.33	
	one depth					
	To provide a test dig for	423.00	10.00	433.00	2.36	
	two depth					
Memorial Fees	For the right to erect any	254.00	6.00	260.00	2.36	
	monument, not					
	exceeding 4' high x 3'					
	wide, on a full grave					
	where an Exclusive Right					
	of Burial has been					
	granted					
	For the right to erect any	215.00	5.00	220.00	2.33	
	monument, not					
	exceeding 2' 3" high x 2'					
	wide, on a cremated					
	remains grave where an					
	Exclusive Right of Burial					
	has been granted					
	For the right to erect a	161.00	4.00	165.00	2.48	
	tablet, not exceeding 18"					
	x 12", on any grave					
	where an Exclusive Right					
	of Burial has been					
	granted					
	To carry out any	109.00	3.00	112.00	2.75	
	additional inscription in					
	relation to any form of					
	memorial	44.00	0.00	44.00	2.22	
Other	Search for, and a	11.00	0.00	11.00	0.00	
	certified copy of an entry					
	of burial in the register					
	books		2.51	11.55	2.55	
	Providing a duplicate	11.00	0.00	11.00	0.00	
	burial deed					

		2024/25				
Service	Comments	Current Charge	Suggested	Proposed New	Increase	Additional Comments
			Increase	Rate		
		£	£	£	%	
	For the assignment	30.00	1.00	31.00	3.33	
	(transfer) of the					
	Exclusive Right of Burial					
	For the exhumation of	1,227.00	27.00	1,254.00	2.20	
	human remains from an					
	earthen grave					
	For the exhumation of	303.00	7.00	310.00	2.31	
	an urn containing					
	cremated remains from					
	any grave					
	Capping fee for any	188.00	4.00	192.00	2.13	
	earthen grave.					